#### **OKLAHOMA COVID-19 WEEKLY REPORT**

Weekly Epidemiology and Surveillance Report January 1 - 7, 2021



PURPOSE To provide up-to-date weekly epidemiological data on COVID-19 in Oklahoma.

#### **SNAPSHOT**

	Jan 1 – Jan 7	Change <sup>1</sup>	Total
Cases	24,418	32.8%	315,354
Recovered cases <sup>2</sup>	21,985	5.3%	277,828
Deaths	183	13.7%	2,672

CAS	SES	<u>DEATHS</u>			
Persons aged 50 and over	Females	Persons aged 50 and over	Males		
34%	53%	96%	56%		
of <u>cases</u>	of <u>cases</u>	of <u>deaths</u>	of <u>deaths</u>		

#### **KEY POINTS**

- **24,418** cases were reported in the past week 32.8% increase from the week before (Dec 25 Dec 31)
- **183** deaths were reported in the past week 13.7% increase from the week before (Dec 25 Dec 31)
- 18,193 (5.8%) cases have been hospitalized
- 2,799,072 specimens have been tested in total
- 99,373 vaccine doses have been administered in total

The average age of cases was 41 years.

The youngest case was **less than a year old** and the oldest case was **100+ years**.

The average age of individuals who died was **75** years.

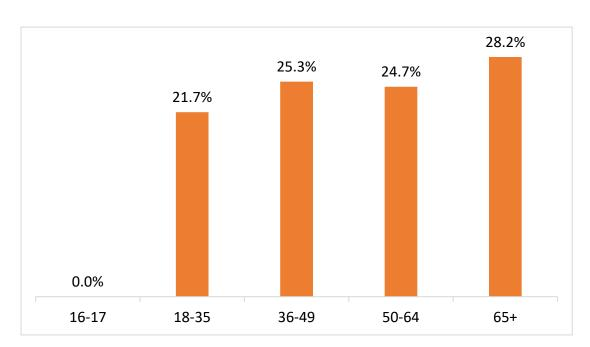
The youngest individual to die from COVID-19 was less than 15 years and the oldest was 100+ years.

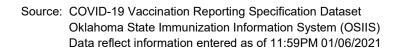
<sup>1.</sup> Change from the week of Dec 25- Dec 31, 2020.

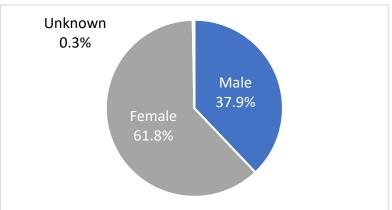
<sup>2.</sup> Currently not hospitalized or deceased and 14 days after onset/report.

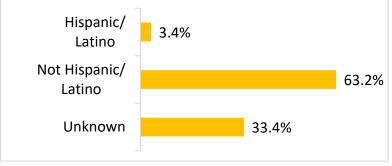
#### **COVID- 19 VACCINE DATA BY TOTAL AND KEY METRICS**

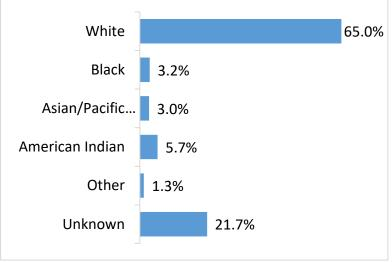
	Jan 1 – Jan 7	Total Number
Doses Allocated	89,100	264,000
Doses Administered	49,043	99,373
- Prime	44,371	94,701
- Boost	4,672	4,672







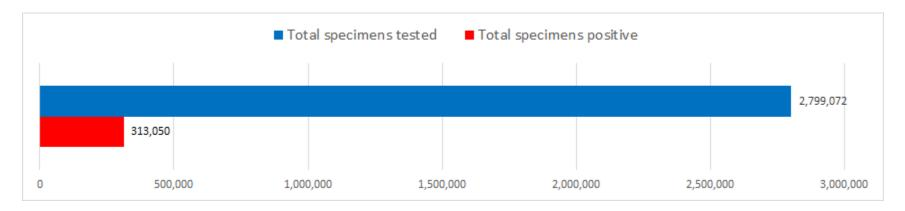




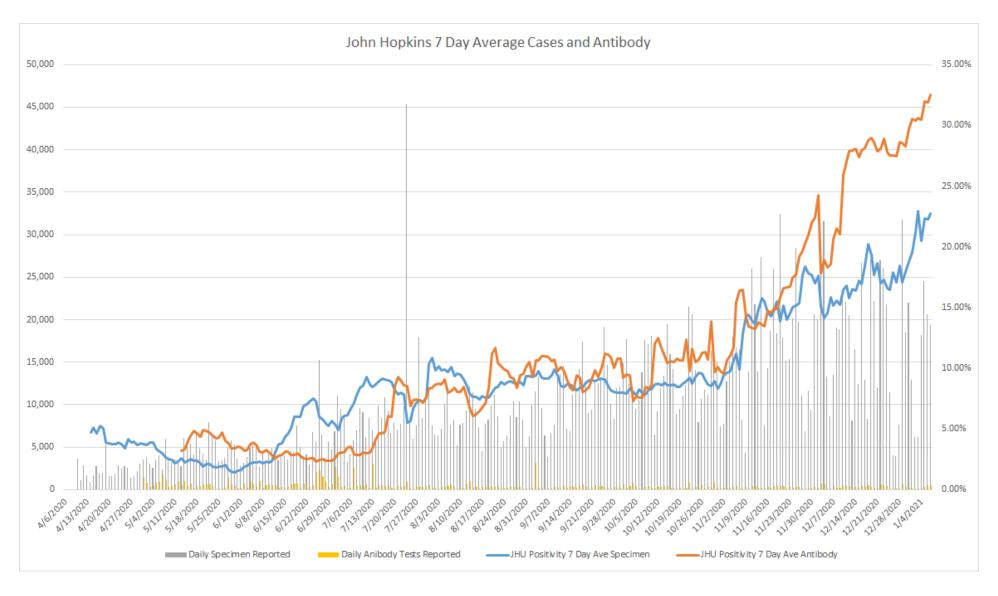
#### **DISEASE TESTING**

	Jan 1 – Jan 7	Total Number
Specimens tested, count	107,900	2,799,072
Specimens positive, count	21,054	313,050
Percent positive	19.5%	11.2%
Johns Hopkins positivity %	22.7%	11.3%
Antibody tested, count	1,759	109,422
Antibody positive, count	573	9,516
Antibody percent positive	32.6%	8.7%

Source: This data is obtained outside of individual case data reported to the OSDH Acute Disease Service and comes from a daily survey of state and private laboratories and facilities that are performing Covid-19 testing. Note: Specimen counts may not reflect unique individuals.



#### JOHNS HOPKINS 7 DAY AVERAGE POSITIVITY RATE FOR SPECIMEN AND ANTIBODY CASES

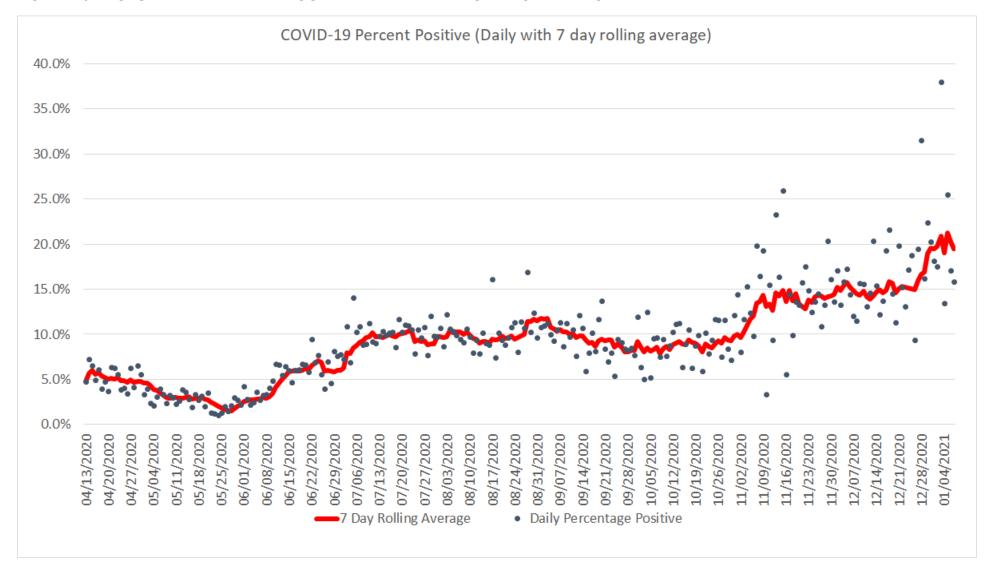


Oklahoma, January 7, 2021

Source: This data is obtained outside of individual case data reported to the OSDH Acute Disease Service and comes from a daily survey of state and private laboratories and facilities that are performing Covid-19 testing.

Note: On July 24, 2020 fourteen labs began reporting to OSDH that had been testing since May 18, 2020.

#### **COVID-19 TESTS DAILY PERCENT POSITIVE WITH 7 DAY ROLLING AVERAGE**



Oklahoma, January 7, 2020

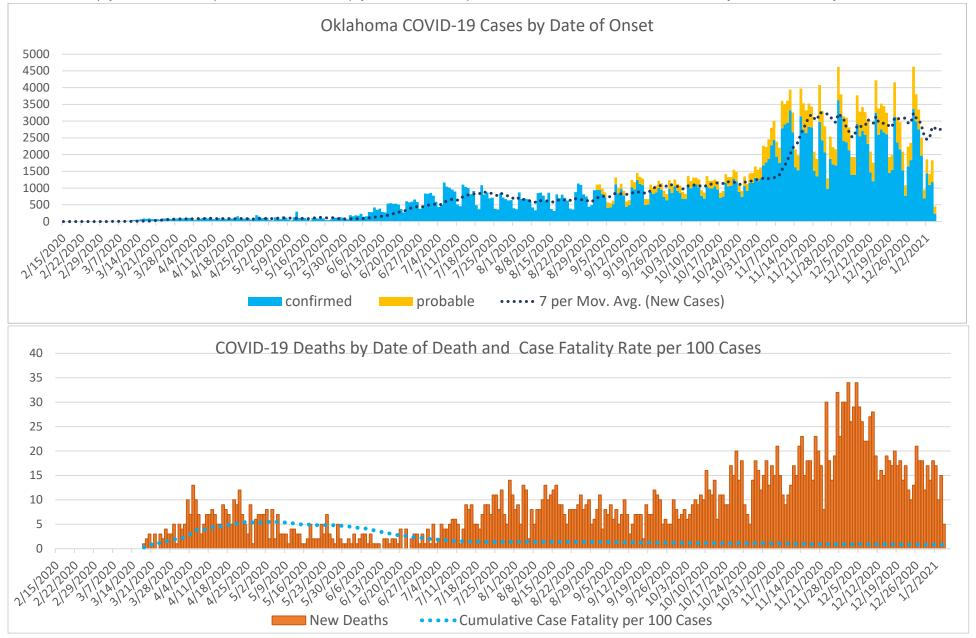
Source: This data is obtained outside of individual case data reported to the OSDH Acute Disease Service and comes from a daily survey of state and private laboratories and facilities that are performing Covid-19 testing.

# **EPIDEMIOLOGICAL ESTIMATES**

	Estimate	Notes / Interpretation
Cases		
Cumulative incidence*	7,997.7 (per 100,000 persons)	From March 7, 2020 to January 7, 2021 there were about 7,997 (per 100,000) new cases of COVID-19 in Oklahoma.
Absolute change in cumulative incidence from previous week	153.1 (per 100,000 persons)	Compared to December 25 – December 31 there were 153 (per 100,000) less cases of COVID-19 reported in Oklahoma during the past week (Jan 1– Jan 7).
Disease Severity		
Case-fatality risk (crude)	0.8%	The estimate is not adjusted for the lag time from reporting to death (i.e., delay between the time someone dies and the time their death is reported). The fatality estimate could be lower due to cases that were undiagnosed or had milder symptoms.
Cumulative Hospitalization rate (overall)	461.4 (per 100,000 persons)	About 461 people per 100,000 have ever been hospitalized for COVID-19 during this outbreak.

#### **CASES AND DEATHS**

New cases (by date of onset) and new deaths (by date of death) of COVID-19 in Oklahoma, February 2020–January 2021



Please note the different axes for new cases (top—from 0 to 5,000 for new cases) and new deaths (bottom—from 0 to 35 for new deaths). Additionally, a 7-day lag has been applied to the trend line based on information collected to-date for 7/19 and 7/25 where within 7 days of onset date approximately 80% of the cases had been reported.

# **DEMOGRAPHIC INFORMATION AS OF JANUARY 7, 2021**

	Case count (			aths t (%) <sup>1,3</sup>	Cumulative Incidence Rate <sup>2</sup>	Cumulative Mortality Rate <sup>2</sup>	
Oklahoma	315,354		2672		7,997.7	67.8	
Gender							
Male	148,600	(47.1)	1507	(56.4)	7,608.6	77.2	
Female	166,754	(52.9)	1165	(43.6)	8,379.5	58.5	
Unknown	0	(0.0)	0	(0.0)			
Age group							
Under 1- 4	5,785	(1.8)	0	(0.0)	2,221.3	0.0	
5-14	20,477	(6.5)	1	(0.0)	3,806.8	0.2	
15-24	55,454	(17.6)	3	(0.1)	10,310.7	0.6	
25-34	52,327	(16.6)	20	(0.7)	9,632.8	3.7	
35-44	50,763	(16.1)	39	(1.5)	10,351.6	8.0	
45-54	44,843	(14.2)	128	(4.8)	9,741.9	27.8	
55-64	39,493	(12.5)	338	(12.6)	8,003.5	68.5	
65-74	26,279	(8.3)	699	(26.2)	7,327.3	194.9	
75-84	13,728	(4.4)	753	(28.2)	7,313.4	401.1	
85+	6,203	(2.0)	691	(25.9)	8,474.5	944.0	
Unknown	2	(0.0)					
Race							
American Indian or Alaska Native	30,950	(9.8)	238	(8.9)	10,075.4	77.5	
Asian or Pacific Islander	5,873	(1.9)	39	(1.5)	6,632.2	44.0	
Black or African American	17,279	(5.5)	162	(6.1)	6,006.3	56.3	
Multiracial/Other	10,664	(3.4)	78	(2.9)	2,577.4	18.9	
White	178,554	(56.6)	1922	( <del>7</del> 1.9)	6,274.1	67.5	
Unknown	72,034	(22.8)	233	(8.7)			
Ethnicity				-			
Hispanic or Latino	33,976	(10.8)	146	(5.5)	7,918.4	34.0	
Not Hispanic or Latino	194,678	(61.7)	2179	(81.5)	5,540.1	62.0	
Unknown/Other	86,700	(27.5)	347	(13.0)			

<sup>1.</sup> Percentages may not add up to 100 due to rounding.

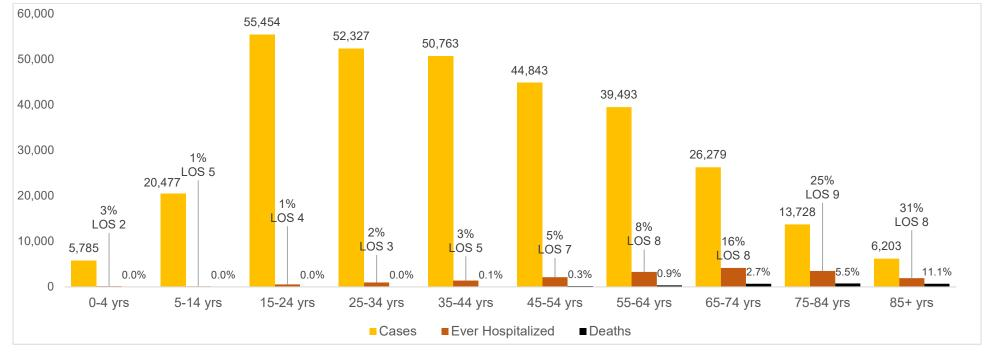
<sup>2.</sup> Rate per 100,000 population

<sup>3.</sup> One death was previously misidentified as occurring in the under 1-4 age group within the December 24th Weekly Epi Report, this has been corrected.

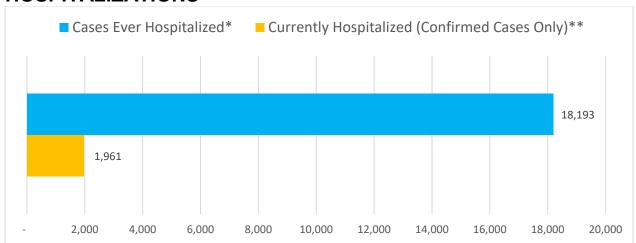
#### AGE DISTRIBUTION OF NEW CASES/DEATHS FROM JANUARY 1 - JANUARY 7

Age group	New Cases	Percentage	New Deaths	Percentage
Under 1- 4	457	1.1%	0	0.0%
5-14	1,544	3.6%	0	0.0%
15-24	3,753	8.8%	0	0.0%
25-34	4,097	9.6%	3	1.6%
35-44	3,861	9.0%	0	0.0%
45-54	3,484	8.1%	9	4.9%
55-64	3,346	7.8%	17	9.3%
65-74	2,245	5.2%	52	28.4%
75-84	1,156	2.7%	53	29.0%
85+	475	1.1%	49	26.8%

# CUMULATIVE CASES, PERCENT HOSPITALIZED, AVERAGE LENGTH OF STAY (NOV CASES) AND DEATHS BY AGE GROUP



#### **HOSPITALIZATIONS**

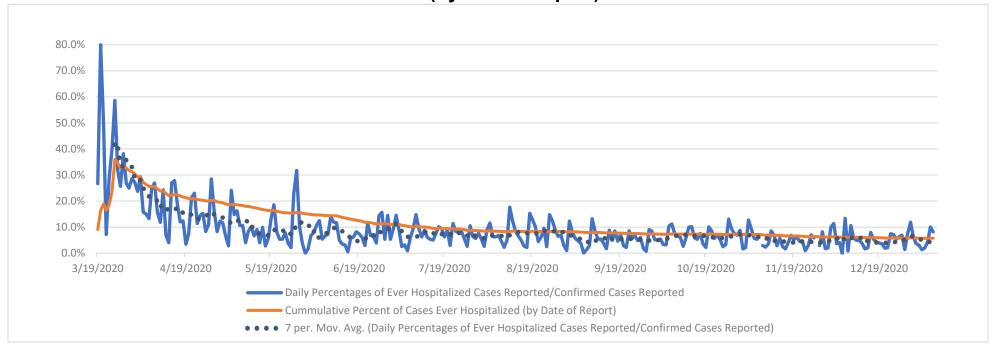


**18,193 Ever Hospitalized Cases** (includes discharged, deceased, currently hospitalized and recovered).

Average age of cases hospitalized: 62.5

Average age of cases not hospitalized: 39.5

PERCENT OF CASES EVER HOSPITALIZED (by date of report)



Source: OSDH Acute Disease Registry

<sup>\*</sup>Ever hospitalized includes discharged, deceased, currently hospitalized and recovered as of 1/7/2021.

<sup>\*\*</sup>Source OSDH Beds Survey. Note, facility response rate of 96% on 1/7/2021. This total reflects all cases as reported by Acute, Focus, Rehabilitation and Tribal facilities that responded to the survey on this date.

.....

# AT-RISK SETTINGS HEALTHCARE & NON-HEALTHCARE

Status	Non-Healthcare Worker count (%)	Healthcare Worker count (%)
Active	34,097 (11.3)	757 (5.9)
Deceased	2,646 (0.9)	26 (0.2)
Recovered	265,876 (87.9)	11,952 (93.9)
Total	302,619	12,735

#### CORRECTIONAL FACILITIES<sup>1</sup>

	Cases (%)	Deaths (%)
Inmates	4,106 (71.1)	32 (91.4)
Staff	1,167 (28.9)	3 (8.6)
Total	5,773	35

<sup>&</sup>lt;sup>1</sup>Correctional facilities include prisons, jails, and juvenile detention center

# LONG TERM CARE (LTC) FACILITIES<sup>2</sup>

	Cases (%)	Deaths (%)		
Residents	6,519 (63.2)	807 (99.3)		
Staff	3,789 (36.8)	6 (0.7)		
Total	10,317	813		

<sup>&</sup>lt;sup>2</sup>Long term care facility or nursing home.

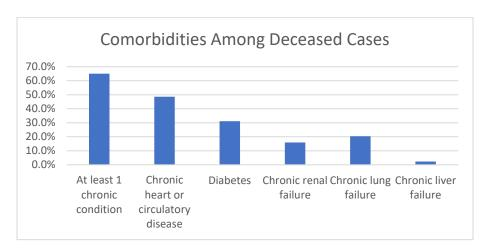
Detailed counts of LTC Cases by County and Facility can be found at the end of this report.

.....

#### **COMORBIDITIES AMONG DECEASED CASES**

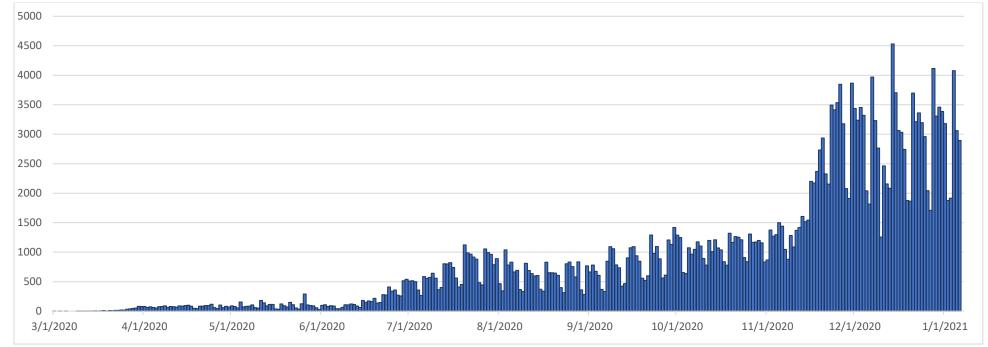
Comorbidities	Number (%)
At least 1 chronic condition <sup>3</sup>	1,737 (65.0)
Chronic heart or circulatory disease	1,298 (48.6)
Diabetes	832 (31.2)
Chronic renal failure	424 (15.9)
Chronic lung failure	544 (20.4)
Chronic liver failure	61 (2.3)

<sup>&</sup>lt;sup>3</sup>Chronic conditions include; chronic heart or circulatory disease, diabetes, chronic lung failure, chronic liver failure and renal failure.



#### **RECOVERED CASES**

Distribution of recovered cases of COVID-19, March 2020 - January 2021, Oklahoma



Note: A recovered case is an individual currently not hospitalized or deceased AND 14 days after the onset of symptoms

#### **IMPACT OF MASK MANDATES**

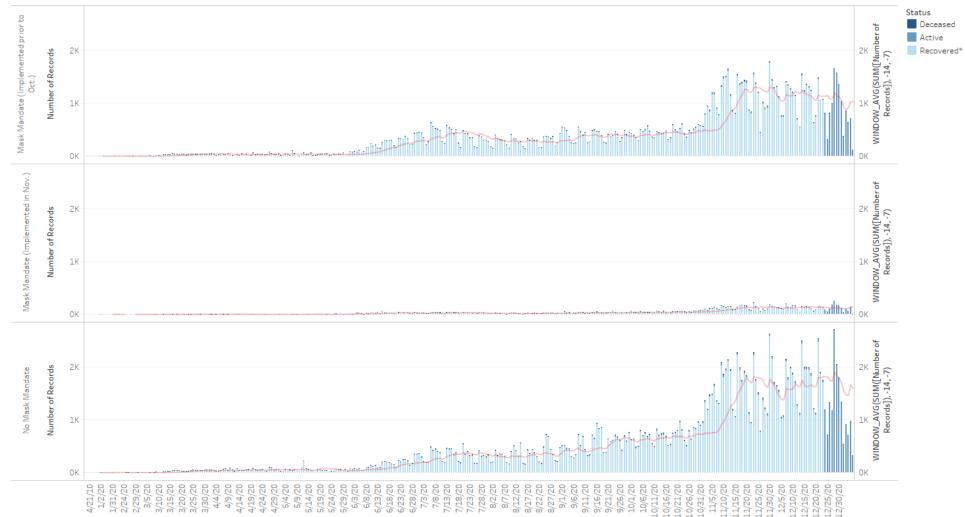
There are several important factors to consider in examining the data on case rates in mask mandate communities vs. those without:

- 1. As can be seen in this week's figure, there have been several municipalities adopt a mask mandate recently. Because mask usage prevents new infections but does not impact those currently in the incubation period, it is not appropriate to include these recent additions in the same group as communities that adopted mandates prior to October. Indeed, it is likely that increasing disease rates in these communities influenced the decision to adopt mandates.
- 2. The percentage change in case rates provided represent only a comparison from one single day to another. The full difference in rates can only be estimated by comparing data on all days within the period of interest. Such analysis is beyond the scope of this summary.
- 3. Mask mandates have been implemented primarily in densely populated metropolitan areas. Experience has shown that, in absence of mitigation efforts, such urban areas will have higher rates of disease transmission than in less populated areas. This can be observed in the graph above in the period before mid-July. The rate of increase was clearly higher in those communities that eventually adopted mask mandates. If urban populations have rates at or below those of less populated areas, it is likely that mitigation efforts are having a beneficial impact. Of course, mask mandates are not the only mitigation effort being employed, and it is not possible to determine what effect that alone has.

	7 Day Ave	7 Day Average Number of Cases by date of Onset* with 7 day lag					Percent Change 8/1	Percent Change 11/1
	1-Aug	1-Sep	1-Oct	1-Nov	1-Dec	5-Jan	to 1/5	to 1/5
Mask Cities (Prior to Oct.)	331	291	379	481	1,289	1,040	214%	116%
per 100,000 Pop'l	20.5	18.1	23.5	29.8	80.0	64.5	214%	110/0
Mask Cities (Nov.)	25	21	37	48	154	143	472%	198%
per 100,000 Pop'l	17.7	14.9	26.2	34.0	109.0	101.2		190%
No Mask Areas	319	386	629	723	1,703	1,601	402%	121%
per 100,000 Pop'l	14.5	17.5	28.5	32.8	77.3	72.6		121/0
Mask (Prior to Oct.) vs No Mask Incidence Difference	42%	3%	-18%	-9%	4%	-11%		

# **IMPACT OF MASK MANDATES (continued)**

Status by Date of Onset as of 1/7/2021



The trends of sum of Number of Records and WINDOW\_AVG(SUM([Number of Records]), -14, -7) for Event Dt Day broken down by Mask Mandate. For pane Sum of Number of Records: Color shows details about Status. The view is filtered on Status, which keeps Active, Deceased and Recovered\*.

#### SYMPTOMS CRITERIA

WEEKLY PERCENT OF INFLUENZA-LIKE ILLNESS BASED ON TOTAL PATIENT VISITS TO SENTINEL CLINICIANS, OKLAHOMA VIRAL RESPIRATORY ILLNESS SURVEILLANCE SYSTEM, 2018-2021

Weekly Percent of Influenza-like Illness Based on Total Patient Visits to Sentinel Clinicians, Oklahoma Viral Respiratory Illness Surveillance System, 2018-2021



<sup>1</sup>These units correspond to the number of weeks in a year and allow for a comparison between multiple seasons.

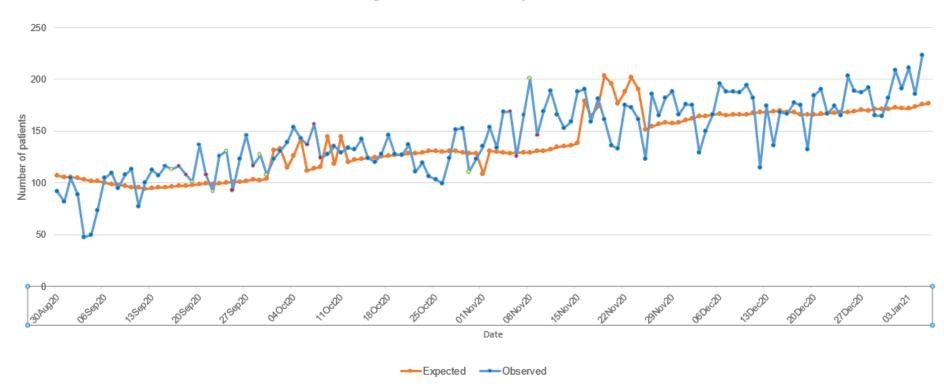
**Interpretation**: Data on Influenza-Like Illness (ILI) increased to 3.0% of outpatient visits exhibiting fever with cough or sore throat. This week's value of 3.0% is below Oklahoma's baseline ILI of 3.9%.

Note: Data current up to week ending January 2, 2021 (Week 53).

**Source:** <a href="https://oklahoma.gov/content/dam/ok/en/health/health2/aem-documents/prevention-and-preparedness/acute-disease-service/disease-information/flu-view">https://oklahoma.gov/content/dam/ok/en/health/health2/aem-documents/prevention-and-preparedness/acute-disease-service/disease-information/flu-view</a>

#### **COVID-19 RELATED EMERGENCY DEPARTMENT VISITS**

Oklahoma State Syndromic Surveillance of COVID-19 related ED Visits August 30, 2020 - January 06, 2021

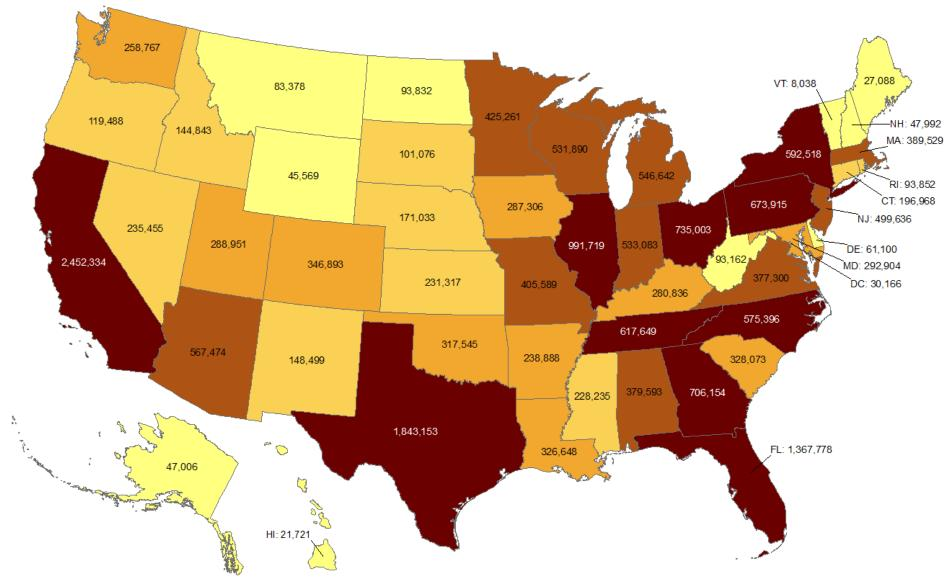


**Interpretation**: Data from syndromic surveillance shows that the number of COVID-19 related emergency department visits has been within the expected range for the past 2 weeks as indicated by the blue dots on the observed line.

#### OKLAHOMA IN COMPARISON

# **Total number of reported COVID-19 cases**

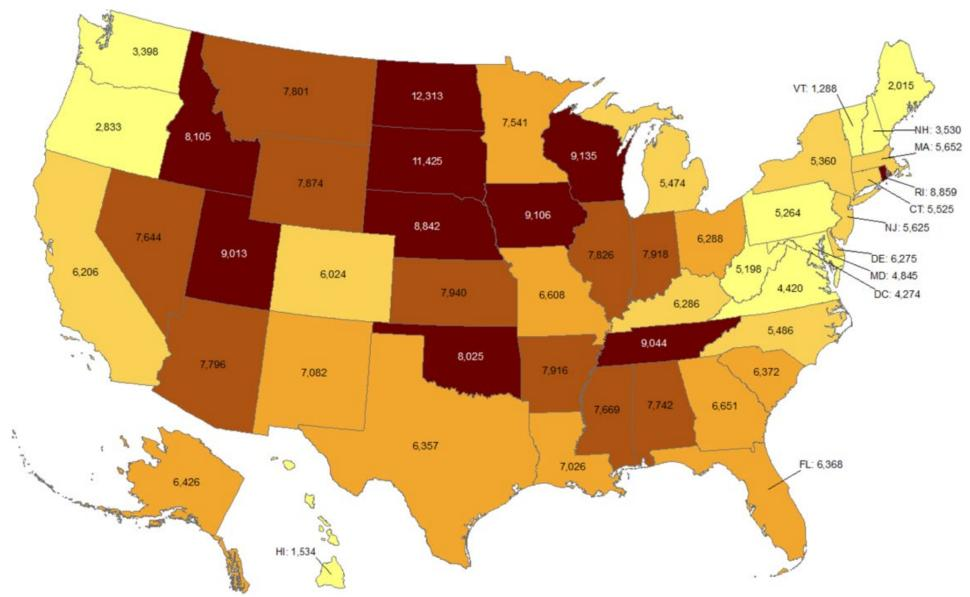
Oklahoma ranks 24 (out of all States and DC) in the total number of reported COVID-19 cases in the US.



Data from CDC. Available at <a href="https://www.cdc.gov/covid-data-tracker/index.html">https://www.cdc.gov/covid-data-tracker/index.html</a> Data as of January 6, 2021

# **Cumulative incidence of reported COVID-19 cases**

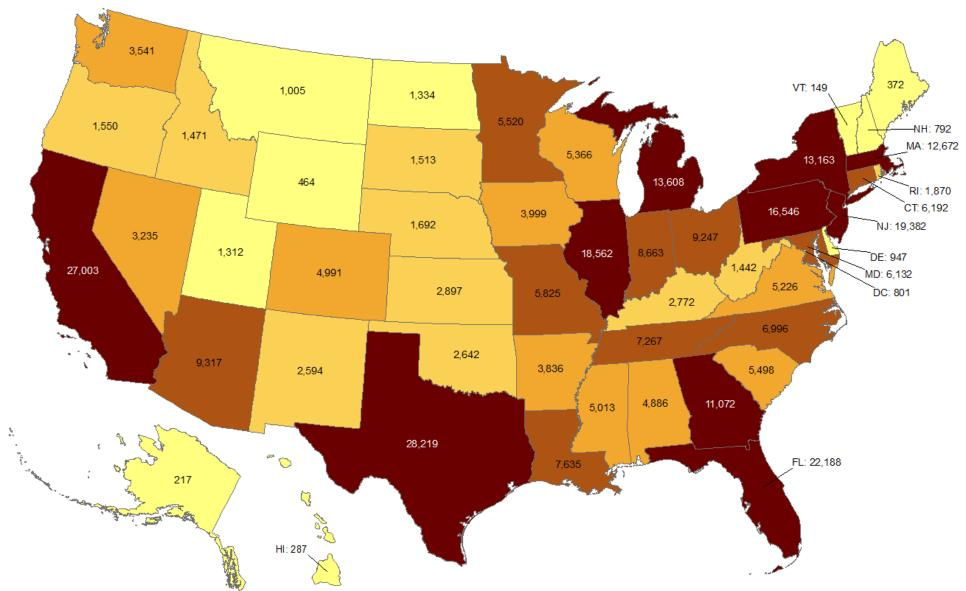
Oklahoma ranks 10 (out of all States and DC) in the cumulative incidence (per 100,000 persons) of reported COVID-19 cases in the US.



Data from CDC. Available at <a href="https://www.cdc.gov/covid-data-tracker/index.html">https://www.cdc.gov/covid-data-tracker/index.html</a>
Data as of January 6, 2021

# **Total number of reported COVID-19 deaths**

Oklahoma ranks  $\bf 33$  (out of all States and DC) in the total number of reported COVID-19 deaths in the US.

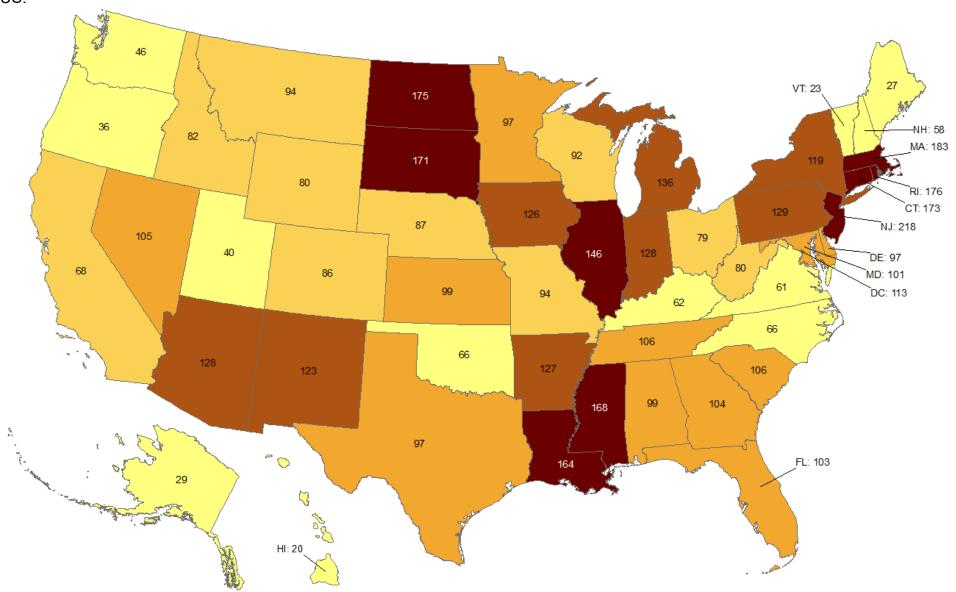


Data from CDC. Available at <a href="https://www.cdc.gov/covid-data-tracker/index.html">https://www.cdc.gov/covid-data-tracker/index.html</a> Data as of January 6, 2021

NOTE: CDC numbers include both Confirmed and Probable cases.

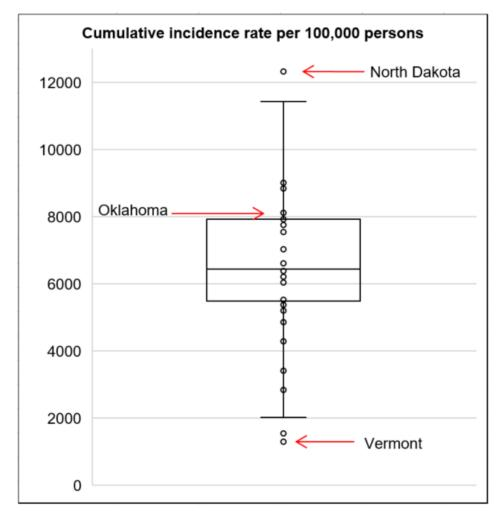
# **Cumulative death rate of reported COVID-19 cases**

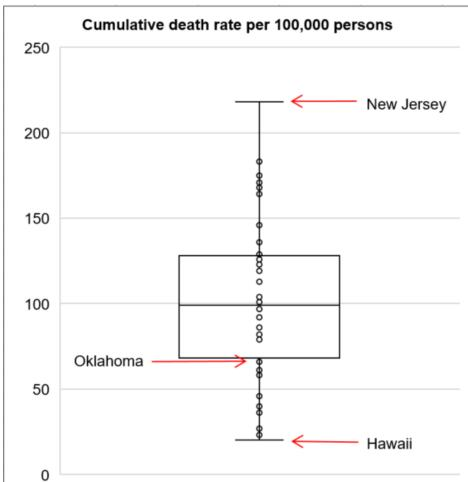
Oklahoma ranks 41 (out of all States and DC) in the cumulative death rate (per 100,000 persons) of reported COVID-19 cases in the US.



Data from CDC. Available at <a href="https://www.cdc.gov/covid-data-tracker/index.html">https://www.cdc.gov/covid-data-tracker/index.html</a> Data as of January 6, 2021

## Cumulative incidence and cumulative death rate of reported COVID-19 cases





Interpretation: Oklahoma has cumulative incidence that is above the 75<sup>th</sup> percentile of the US and cumulative death rate below the median of the US.

#### **OKLAHOMA EXCESS DEATH ANALYSIS**

- + indicates observed count above threshold
- Predicted number of deaths from all causes
- threshold for excess deaths

#### Weekly number of deaths (from all causes)



Figure notes: Contains data up to the week-ending date of December 26, 2020. Data in recent weeks are incomplete. Only 60% of the death records are submitted to NCHS within 1-days of the date of death, and completeness varies by jurisdiction.

Source: CDC, National Center for Health Statistics, https://www.cdc.gov/nchs/nvss/vsrr/covid19/excess\_deaths.htm#dashboard, Jan 7, 2021 10:30AM

### **COVID-19 LTC OR NURSING HOME ASSOCIATED CASES BY COUNTY**

Status as of Midnight January 6 2021

Data are preliminary and are subject to change as cases are processed.

County of Residence	Cases	Recovered**	Deaths
Adair	10	5	0
Alfalfa	5	4	0
Atoka	80	72	2
Beaver	17	15	1
Beckham	127	115	4
Blaine	36	32	0
Bryan	152	107	13
Caddo	149	123	17
Canadian	175	162	6
Carter	68	36	3
Cherokee	134	119	6
Choctaw	103	95	2
Cleveland	576	466	68
Coal	69	57	5
Comanche	174	127	12
Cotton	45	37	7
Craig	36	31	1
Creek	200	162	12
Custer	189	148	21

County of Residence	Cases	Recovered**	Deaths
Delaware	197	154	26
Dewey	14	13	1
Ellis	6	6	0
Garfield	168	147	9
Garvin	52	47	2
Grady	164	124	13
Grant	12	11	1
Greer	52	42	6
Harmon	47	42	1
Harper	2	2	0
Haskell	57	51	3
Hughes	23	21	0
Jackson	106	78	15
Jefferson	22	20	1
Johnston	15	11	1
Kay	167	144	12
Kingfisher	104	94	4
Kiowa	44	35	4
Latimer	39	30	4
Le Flore	189	175	12
Lincoln	128	104	21
Logan	103	92	3
Love	28	25	1

County of Residence	Cases	Recovered**	Deaths
Major	73	66	3
Marshall	23	21	0
Mayes	86	78	2
McClain	141	112	7
McCurtain	96	72	16
McIntosh	107	86	6
Murray	35	33	0
Muskogee	284	213	18
Noble	140	136	1
Nowata	51	50	0
Okfuskee	13	12	0
Oklahoma	1,646	1,398	146
Okmulgee	71	68	0
Osage	78	67	7
Ottawa	228	211	8
Pawnee	100	85	5
Payne	140	125	4
Pittsburg	223	185	16
Pontotoc	55	49	3
Pottawatomie	183	172	7
Pushmataha	41	37	4
Roger Mills	1	1	0
Rogers	391	295	42

County of Residence	Cases	Recovered**	Deaths
Seminole	114	94	3
Sequoyah	80	68	4
Stephens	198	147	3
Texas	67	60	6
Tillman	31	28	2
Tulsa	1,033	813	127
Wagoner	115	88	12
Washington	265	223	35
Washita	33	26	1
Woods	36	33	2
Woodward	55	50	3
Total	10,317	8,583	813

<sup>\*\*</sup>Recovered: Currently not hospitalized or deceased and 14 days after onset/report.

#### COVID-19 LTC OR NURSING HOME ASSOCIATED CASES BY FACILITY

Status as of Midnight January 6, 2021

Data are preliminary and are subject to change as cases are processed.

Facility	Cases	Recovered**	Deaths
Aberdeen Heights Assisted Living Community	11	10	0
Aberdeen Memory Care of Tulsa	6	3	2
Accel at Crystal Park	30	22	6
Ada Care Center	4	3	0
Adams PARC Post Acute Recovery Center	101	84	14
Albert Hall	7	7	0
Alcis Place	1	1	0
Ambassador Manor Nursing Center	23	13	4
Anadarko Nursing & Rehab	34	27	1
Antlers Manor	1	1	0
Arbor House Assisted Living Center - Norman	14	12	2
Arbor House Assisted Living Center of Mustang	33	26	4
Arbor House Reminisce	34	29	5
Arbor Village	9	8	0
Artesian Home	7	6	0
Ash Street Place	3	3	0
Ashbrook Village	5	5	0
Aspen Health and Rehab	9	9	0
Atoka Manor	73	67	2
Autumn Leaves of Edmond	34	30	4

Facility	Cases	Recovered**	Deaths
Autumn Leaves of Southwest Oklahoma City	3	2	1
Autumn Leaves of Tulsa	1	1	0
Avondale Cottage of Pryor	1	1	0
Avonlea Cottage of Seminole	19	18	0
Avonlea Cottage of Shawnee, LLC	10	9	0
Ayers Nursing Home	18	11	3
Ballard Nursing Center	24	20	3
Baptist Village of Hugo	60	57	1
Baptist Village of Oklahoma City	49	43	4
Baptist Village of Owasso	19	16	0
Baptist Village of Owasso AL	5	3	0
Barnsdall Nursing Home	2	2	0
Bartlesville Assisted Living	23	20	0
Bartlesville Health and Rehabilitation Community	104	81	20
Beacon Ridge	11	6	0
Beadles Nursing Home	30	28	2
Beare Manor	4	2	0
Beaver County Nursing Home	17	15	1
Belfair of McAlester	10	9	0
Belfair of Shawnee	1	1	0
Bell Avenue Nursing Center	20	17	2
Bellarose Senior Living	1	1	0
Bellevue Health and Rehabilitation	95	79	10

Facility	Cases	Recovered**	Deaths
Betty Ann Nursing Center	10	6	0
Beverly Place	1	1	0
Billings Fairchild Center, Inc	130	128	0
Binger Nursing and Rehabilitation	61	50	11
Blue Ridge Place	1	1	0
Blue River Healthcare, Inc	12	8	1
Boyce Manor Nursing Home	13	13	0
Bradford Village Healthcare Center: Nursing Home	14	8	2
Brentwood Extended Care & Rehab	18	17	0
Broadway Living Center	3	2	1
Broadway Manor Nursing Home	44	32	5
Broken Arrow Assisted Living	7	5	1
Broken Arrow Nursing Home, Inc.	33	28	4
Broken Bow Nursing Home	56	41	11
Brookdale Ada	2	2	0
Brookdale Bartlesville North	18	15	3
Brookdale Bartlesville South	9	9	0
Brookdale Broken Arrow	10	8	2
Brookdale Cedar Ridge	8	6	0
Brookdale Chickasha	19	16	3
Brookdale Claremore	6	3	1
Brookdale Durant	26	21	1
Brookdale Edmond Santa Fe	5	5	0

Facility	Cases	Recovered**	Deaths
Brookdale Muskogee	22	11	6
Brookdale Norman	1	1	0
Brookdale Owasso	1	1	0
Brookdale Shawnee	1	0	1
Brookdale Stillwater	4	3	0
Brookdale Tulsa 71st and Sheridan	65	51	12
Brookdale Tulsa Midtown	8	4	1
Brookdale Tulsa South	5	4	0
Brookdale Village	3	3	0
Brookdale Weatherford	12	9	2
Brookridge Retirement Community	5	3	0
Brookside Nursing Center	7	7	0
Brookwood Skilled Nursing and Therapy	6	4	1
Burford Manor	11	11	0
Callaway Nursing Home	12	12	0
Capitol Hill Skilled Nursing and Therapy	46	39	7
Carnegie Nursing Home, Inc.	39	31	4
Cedar Creek Nursing Center	32	10	0
Cedar Crest Manor	5	5	0
Cedarcrest Care Center	48	38	7
Center of Family Love	7	7	0
Chandler Therapy & Living Center, LLC	53	43	9
Checotah Nursing Center	6	4	0

Facility	Cases	Recovered**	Deaths
Cherokee County Nursing Center	52	52	0
Chickasha Nursing Center, Inc	12	10	1
Chisholm Trail Assisted Living	17	7	0
Choctaw Nation Nursing Home	36	32	4
Cimarron Nursing Center	14	11	1
Cimarron Pointe Care Center	27	23	1
Claremore Skilled Nursing and Therapy	12	10	1
Cleveland Manor Nursing & Rehab	59	55	1
Clinton Therapy & Living Center	3	1	0
Colonial Manor II	51	46	1
Colonial Manor Nursing Home	23	19	2
Colonial Park Manor, LLC	4	4	0
Colonial Terrace Care Center	3	3	0
Community Health Care of Gore	8	7	0
Community Health Center	10	9	1
Copp's Residential Care, Inc	2	1	0
Cordell Christian	8	7	0
Corn Heritage Village and Rehab	25	21	1
Corn Heritage Village and Rehab of Weatherford	41	36	4
Cottonwood Creek Skilled Nursing & Therapy	24	14	0
Country Club Care	71	39	0
Country Club at Woodland Hills	7	6	0
Country Lane	2	1	0

Facility	Cases	Recovered**	Deaths
Country Place	1	1	0
Countryside Estates	5	4	0
Countrywood Assisted Living and Memory Care	12	9	1
Covenant Living at Inverness	18	13	1
Covenant Living of Bixby	1	1	0
Coweta Manor Nursing Home	66	54	11
Creekside Village	2	2	0
Cross Timbers Nursing and Rehabilitation	46	41	3
Crossroads Residential Care	7	4	1
Dogwood Creek Retirement Center	1	0	0
Dr W F & Mada Dunaway Manor	39	35	4
Drumright Nursing Home	39	29	0
Duncan Assisted Living	15	13	0
Duncan Community Residence	1	1	0
Eastgate Village Retirement Center	65	53	2
Eastwood Manor	90	88	1
Edith Kassanavoid Gordon Assisted Living Center	2	2	0
Edmond Healthcare Center	45	36	8
El Reno Post-Acute Rehabilitation Center	4	3	1
Elk City Nursing Center	49	42	2
Elk Crossing	28	25	2
Elkwood Assisted Living and Memory Care	25	22	1
Elmbrook Home	7	6	0

Facility	Cases	Recovered**	Deaths
Elmwood Manor Nursing Home	11	11	0
Emerald Care Center Claremore	120	108	6
Emerald Care Center Midwest	25	21	2
Emerald Care Center Southwest LLC	51	48	2
Emerald Care Center Tulsa	10	9	0
Emerald Square Assisted Living Community	3	3	0
English Village Manor	42	29	7
Enid Senior Care	13	12	1
Epworth Villa Health Services	21	20	1
Eufaula Manor Nursing and Rehabilitation Center	75	65	4
Fairfax Manor	11	11	0
Fairmont Skilled Nursing and Therapy	76	72	4
Fairview Fellowship Home for Senior Citizens, Inc	77	70	2
Family Care Center of Fairland	2	2	0
Family Care Center of Kingston	11	11	0
Featherstone Assisted Living Community of Ada	1	1	0
Featherstone Assisted Living Community of Moore	36	32	4
First Shamrock Care Center	3	3	0
Forest Hills Care and Rehabilitation Center	13	10	2
Forrest Manor Nursing Center	6	6	0
Fort Gibson Nursing Home	14	13	0
Fountain View Manor, Inc	6	6	0
FountainBrook Assisted Living and Memory Support	7	7	0

Facility	Cases	Recovered**	Deaths
Four Seasons Rehabilitation & Care	32	10	1
Franciscan Villa	107	90	14
Garland Road Nursing and Rehab Center	8	8	0
Gatesway Foundation, Inc	3	3	0
Glade Avenue Assisted Living	3	2	0
Glade Avenue South	6	2	2
Glenhaven Retirement Village	32	21	2
Glenwood Healthcare	18	13	5
Go Ye Village Continuum of Care Retirement Community	5	3	2
Golden Age Nursing Home of Guthrie, LLC	80	69	3
Golden Oaks Village	29	22	5
Grace Living Center - Clinton	8	5	1
Grace Living Center - Jenks	22	15	5
Grace Living Center - Norman	88	74	12
Grace Living Center - Stillwater	12	12	0
Grace Living Center - Tahlequah East Shawnee	2	1	0
Gracewood Health and Rehab	42	32	6
Gran Grans Place	1	1	0
Grand Lake Villa	31	19	6
Grandwood Assisted Living, LC	38	34	3
Green Country Care Center	22	18	4
Green Country Village Assisted Living Center	4	4	0
Green Tree at Sand Springs	5	4	1

Facility	Cases	Recovered**	Deaths
Greenbrier Nursing Home	10	10	0
Greenbrier Village Residential Living, LLC	3	2	0
Gregston Nursing Home, Inc.	8	8	0
Grove Nursing Center	86	67	16
Harrah Nursing Center	44	39	3
Haskell County Nursing Center, Inc	53	47	3
Hays House	36	36	0
Heartsworth Center for Nursing and Rehabilitation	33	30	2
Heartsworth House Assisted Living	1	1	0
Heatheridge Residential Care Center	1	1	0
Heavener Nursing & Rehab	53	44	7
Hennessey Nursing & Rehab	75	73	2
Henryetta Community Skilled Healthcare & Rehab	3	3	0
Hensley Nursing & Rehab	32	28	2
Heritage Assisted Living	3	3	0
Heritage Community	29	26	2
Heritage Hills Living & Rehabilitation Center	36	16	0
Heritage Manor	30	28	1
Heritage Park	6	5	1
Heritage Point of Tulsa	1	1	0
Heritage Villa Nursing Center	14	13	0
Heritage Village Nursing Home	10	7	0
Heritage at Brandon Place Health and Rehabilitation	54	43	4

Facility	Cases	Recovered**	Deaths
High Cedar Residential Care	1	1	0
Higher Call Nursing Center	33	27	2
Highland Park Health Care	6	6	0
Hill Nursing Home, Inc	16	14	1
Hillcrest Manor Nursing Center	6	3	3
Hillcrest Nursing Center	20	19	0
Hobart Nursing & Rehab	21	20	1
Holiday Heights Nursing Home	11	10	1
Home of Hope Scraper House	1	0	0
Homestead Residential Care	1	1	0
Homestead of Bethany, LLC	8	7	0
Homestead of Hugo	40	35	1
Homestead of Owasso	1	1	0
Ignite Medical Resort Norman, LLC	45	33	7
Ignite Medical Resort OKC	99	86	11
Iris Memory Care of Edmond	6	6	0
Jacquelyn House	1	1	0
Jan Frances Care Center	10	10	0
John H. Johnson Care Suites	4	3	0
Kenwood Manor	19	17	1
Kingwood Skilled Nursing and Therapy	25	18	0
Lake Country Nursing Center	29	27	1
Lake Drive Care and Rehabilitation Center	39	39	0

Facility	Cases	Recovered**	Deaths
Lakeland Manor, Inc	9	7	1
Lakeview Nursing & Rehab	18	13	2
Landmark of Midwest City Rehabilitation and Nursing	40	33	4
Lane Nursing & Ventilator Care	2	2	0
Latimer Nursing Home	20	15	3
Legacy Village of Stillwater	16	16	0
Legend at 71st St	8	6	1
Legend at Council Road	6	5	0
Legend at Mingo Road	4	4	0
Legend at Rivendell	56	49	5
Leisure Village Health Care Center	47	39	5
Lexington Nursing Home	11	11	0
Liberty Place	1	1	0
Lindsay Nursing & Rehab	7	7	0
Linwood Village Nursing & Retirement Apts	14	14	0
Lyndale at Edmond	2	2	0
Magnolia Creek Skilled Nursing and Therapy	37	25	7
Mangum Skilled Nursing and Therapy	54	45	6
Maple Lawn Nursing and Rehabilitation	20	16	1
Maplewood Care Center	15	12	1
Marlow Nursing & Rehab	15	15	0
McAlester Nursing & Rehab	46	43	2
McCall's Chapel School, Inc #11	2	2	0

Facility	Cases	Recovered**	Deaths
McCall's Chapel School, Inc #13	1	1	0
McCall's Chapel School, Inc #4	1	1	0
McCall's Chapel School, Inc #7	1	1	0
McCall's Chapel School, Inc #8	1	1	0
McCall's Chapel School, Inc #9	1	1	0
McLoud Nursing Center	3	3	0
McMahon-Tomlinson Nursing Center	21	18	2
Meadow Brook Residential Care	26	25	0
Meadowbrook Nursing Center	30	27	0
Meadowlake Estates	78	73	4
Meadowlakes Retirement Village	1	1	0
Medical Park West Rehabilitation	7	4	2
Medicallodges Dewey	4	4	0
Meeker Nursing Center	45	33	11
Memorial Heights Nursing Center	24	17	4
Memorial Nursing Center	25	23	1
Memory Care Center at Emerald	4	3	0
Meridian Nursing Home	5	4	0
Miami Nursing Center, LLC	79	73	3
Mid-Del Skilled Nursing and Therapy	25	22	0
Mitchell Manor	51	49	2
Monroe Manor	11	9	0
Montereau, Inc Assisted Living	4	3	0

Facility	Cases	Recovered**	Deaths
Montereau, Inc LTC/SNF	6	5	0
Montevista Rehabilitation and Skilled Care	13	4	2
Mooreland Heritage Manor	20	19	0
Muscogee (Creek) Nation Skilled Nursing Facility	1	1	0
Muskogee Nursing Center	16	7	0
New Hope Retirement & Care Center	3	3	0
Noble Health Care Center	14	14	0
North County Assisted Living	6	4	1
North County Center for Nursing and Rehabilitation	27	25	1
North Winds Living Center	1	1	0
Northhaven Place	10	8	1
Northwest Nursing Center	2	2	0
Nowata Nursing Center	2	1	0
Oak Hills Living Center	15	14	1
Oakridge Home	6	2	0
Oakridge Nursing Center	54	43	5
Okemah Care Center	1	1	0
Oklahoma Methodist Manor	26	19	2
Oklahoma Veterans Center, Ardmore Division	8	5	0
Oklahoma Veterans Center, Claremore Division	227	151	35
Oklahoma Veterans Center, Clinton Division	134	105	13
Oklahoma Veterans Center, Lawton-Ft. Sill Division	23	16	2
Oklahoma Veterans Center, Norman Division	76	51	21

Facility	Cases	Recovered**	Deaths
Oklahoma Veterans Center, Sulfur Division	17	16	0
Oklahoma Veterans Center, Talihina Division	24	19	3
Osage Nursing Home, LLC	4	4	0
Oxford Glen at Owasso	23	19	3
Parkview Pointe Senior Living	1	1	0
Pauls Valley Care Center	1	1	0
Perry Green Valley Nursing Center, LLC	15	13	1
Pleasant Valley Health Care Center	25	13	0
Pocola Health & Rehab	56	53	3
Ponca City Nursing and Rehabilitation	56	49	3
Prairie House Assisted Living & Memory Care	7	4	0
Prairie Pointe at Stroud	10	9	0
Primrose Retirement Community of Shawnee	11	10	0
Primrose Retirement Community of Stillwater	3	3	0
Providence House	1	1	0
Providence Place	1	1	0
Purcell Care Center, LLC	38	21	1
Quail Creek Senior Living	23	18	4
Quail Ridge Living Center, Inc (Colcord, OK)	34	29	1
Quail Ridge Senior Living	24	17	6
Quinton Manor Nursing Home	10	10	0
RT 66 Residential Care Home, LLC	7	5	0
Rainbow Health Care Community: Nursing Home	66	58	4

Facility	Cases	Recovered**	Deaths
Rambling Oaks (Norman)	24	19	2
Rambling Oaks Courtyard Assisted Living & Memory Care	4	4	0
Ranch Terrace Nursing Home	21	18	2
Ranchwood Nursing Center	30	29	1
Reliant Living Center	11	9	0
Reliant Living Center of Del City	2	2	0
River Oaks Skilled Nursing	41	40	1
Riverside Health Services LLC	3	3	0
Robert M Greer Center	1	1	0
Rolling Hills Care Center	24	21	1
Ruth Wilson Hurley Manor	73	61	5
Saint Simeons Episcopal Home	18	17	0
Sand Plum Assisted Living Community	4	3	1
Sand Springs Nursing and Rehabilitation	5	5	0
Seiling Nursing Center	7	6	1
Seminole Care and Rehabilitation Center	75	67	3
Seminole Pioneer Nursing Home	6	1	0
Senior Star The Brook	3	3	0
Senior Suites Healthcare	10	9	1
Senior Village	10	6	1
Sequoyah East Nursing Center, LLC	13	13	0
Sequoyah Manor	51	45	3
Sequoyah Pointe Living Center	23	20	0

Facility	Cases	Recovered**	Deaths
Shady Rest Care Center	27	27	0
Shanoan Springs Nursing and Rehabilitation	61	54	4
Share Medical Center	3	2	0
Shattuck Nursing Center	4	4	0
Shawn Manor Nursing Home	2	2	0
Shawnee Care Center	32	32	0
Shawnee Colonial Estates Nursing Home	71	65	6
Sherwood Manor Nursing Home	10	7	2
Sienna Extended Care & Rehab	36	35	1
Skiatook Nursing Home	43	36	6
Sommerset Neighborhood	10	5	1
South Park East	44	39	1
South Pointe Rehabilitation and Care Center	170	147	13
Southbrook Healthcare, Inc.	23	5	1
Southern Hills Rehabilitation Center	76	64	10
Southern Oaks Care Center	52	39	4
Southern Plaza Assisted Living and Memory Care	28	27	0
Southern Pointe Living Center	40	31	6
Spanish Cove Housing Authority	10	10	0
Spiro Nursing Home, Inc.	35	35	0
St. Ann's Skilled Nursing and Therapy	83	67	15
St. Katharine Drexel Retirement Center	7	7	0
Stilwell Nursing Home, LLC	1	0	0

Facility	Cases	Recovered**	Deaths
Stonecreek Assisted Living and Memory Care	3	3	0
Storey Oaks	48	46	0
Stroud Health Care Center South	7	7	0
Summers Healthcare, LLC	19	17	0
Sunset Estates of Purcell	77	70	4
Tamarack Retirement Center	18	14	2
Teal Creek Assisted Living & Memory Care	4	4	0
Tealridge Assisted Living	9	9	0
Temple Manor Nursing Home	42	35	5
Ten Oaks Place	9	4	0
The Arbors Assisted Living Center	7	6	0
The Brentwood Senior Living	20	13	1
The Chateau	11	7	2
The Commons	48	44	0
The Commons - AL	1	1	0
The Cottage Extended Care	20	11	4
The Courtyards at Claremore Assisted Living	7	5	1
The Courtyards at Magnolia Creek	9	9	0
The Fountains at Canterbury Health Center	30	26	1
The Gardens	12	8	1
The Gardens at Rivermont	2	1	0
The Golden Rule Home	43	41	0
The Grand at Bethany Skilled Nursing and Therapy	4	4	0

Facility	Cases	Recovered**	Deaths
The Health Center at Concordia	27	25	1
The Health Center at Concordia ALC	7	7	0
The Heaven House Elmwood	1	1	0
The Highlands at Owasso	24	18	3
The King's Daughters & Sons Nursing Home	11	11	0
The Lakes	8	6	1
The Linden at Stonehaven Square	14	8	5
The Living Center	31	25	3
The Lodge at Brookline	13	3	0
The Mansion at Waterford	21	19	2
The Neighborhoods at Baptist Village of Ada	3	2	0
The Neighborhoods at Baptist Village of Elk City	8	8	0
The Oaks Healthcare Center	3	3	0
The Parke Assisted Living	4	3	0
The Regency Skilled Nursing and Therapy	4	4	0
The Renaissance of Stillwater - Assisted Living	3	3	0
The Springs Skilled Nursing and Therapy	37	25	2
The Timbers Skilled Nursing and Therapy	63	53	7
The Veraden	3	3	0
The Villages at Southern Hills	78	62	13
The Willows	1	1	0
The Wilshire Skilled Nursing and Therapy	3	3	0
The Wolfe Living Center at Summit Ridge	13	10	1

Facility	Cases	Recovered**	Deaths
Tidwell Living Center	1	1	0
Timberwood Assisted Living & Memory Care	1	1	0
Touchmark at Coffee Creek	5	5	0
Town Village Assisted Living	1	1	0
Town of Vici Nursing Home	13	13	0
Tulsa Assisted Living and Memory Care	3	3	0
Tulsa Nursing Center	29	26	1
Tuscany Village Nursing Center	22	19	1
Tuttle Care Center	26	21	2
University Park Skilled Nursing & Therapy	64	58	2
University Village	30	25	3
Via Christi Village Ponca City	66	57	3
Vian Nursing & Rehab, LLC	12	7	1
Victorian Estates	2	2	0
Village Health Care Center	11	11	0
Village Lodge of Ardmore Village	9	8	1
Village at Oakwood	7	4	1
Village on the Park	39	32	6
Villagio of Oklahoma City	1	1	0
Wagoner Health & Rehab	12	7	0
Walnut Grove Living Center	67	53	12
Warr Acres Nursing Center	18	16	1
Washita Valley Living Center	27	26	1

Facility	Cases	Recovered**	Deaths
Weatherwood Assisted Living and Memory Care	6	5	0
Wellington Parke, LLC	3	3	0
West Wind Assisted Living	19	16	1
Westbrook Gardens	6	5	1
Westbrook Healthcare, Inc	19	17	1
Westhaven Nursing Home	76	69	2
Westview Cottages	6	5	0
Wewoka Healthcare Center	4	3	0
Wildewood Skilled Nursing and Therapy	5	4	1
Wildwood Care Center, Inc	19	0	0
Wilkins Health and Rehabilitation Community	18	17	0
Willow Creek Health Care	1	1	0
Willow Haven Nursing Home	28	23	4
Willow Park Health Care Center	64	54	5
Willowood at Mustang Assisted Living and Memory Care	3	3	0
Wilson Nursing Center	9	2	0
Windridge Nursing and Rehabilitation Center	14	11	2
Windsor Hills Nursing Center	6	5	1
Woodland Park Home, Inc	5	4	0
Woodlands Skilled Nursing & Therapy	2	2	0
Woodview Home, Inc.	2	0	0
Woodward Skilled Nursing and Therapy	32	28	3
York Manor Nursing Home	42	39	2

Facility	Cases	Recovered**	Deaths
Zarrow Pointe	14	8	2
Total	10,317	8,583	813

<sup>\*\*</sup>Recovered: Currently not hospitalized or deceased and 14 days after onset/report.

#### **ACKNOWLEDGEMENT**

The weekly report is made by possible through the efforts of county and city public health and healthcare professionals.

#### **NOTES**

Every effort is made to ensure accuracy and the data is up-to-date for the time period reported.

For daily updates on COVID-19, please visit <a href="https://coronavirus.health.ok.gov/">https://coronavirus.health.ok.gov/</a>

#### DISCLAIMER

The purpose of publishing aggregated statistical COVID-19 data through the OSDH Dashboard, the Executive Order Report, and the Weekly Epidemiology and Surveillance Report is to support the needs of the general public in receiving important and necessary information regarding the state of the health and safety of the citizens of Oklahoma. These resources may be used only for statistical purposes and may not be used in any way that would determine the identity of any reported cases.