### OKLAHOMA COVID-19 WEEKLY REPORT

Weekly Epidemiology and Surveillance Report December 18 - 24, 2020



PURPOSE To provide up-to-date weekly epidemiological data on COVID-19 in Oklahoma.

## **SNAPSHOT**

	Dec 18 – Dec 24	Change <sup>1</sup>	Total
Cases	24,349	7.0%	272,553
Recovered cases <sup>2</sup>	20,061	3.1%	234,967
Deaths	184	12.2%	2,328

CAS	SES	<u>DEATHS</u>		
Persons aged 50 and over	Females	Persons aged 50 and over	Males	
34%	53%	96%	56%	
of <u>cases</u>	of <u>cases</u>	of <u>deaths</u>	of <u>deaths</u>	

### **KEY POINTS**

- **24,349** cases were reported in the past week 7.0% increase from the week before (Dec 11 Dec 17).
- 184 deaths were reported in the past week
   12.2% increase from the week before (Dec 11 Dec 17).
- 15,912 (6.0%) cases have been hospitalized
- 2,591,908 specimens have been tested in total

The average age of cases was 40 years.

The youngest case was **less than a year old** and the oldest case was **100+ years**.

The average age of individuals who died was **75** years.

The youngest individual to die from COVID-19 was less than 15 years and the oldest was 100+ years.

<sup>1.</sup> Change from the week of Dec 11- Dec 17, 2020.

<sup>2.</sup> Currently not hospitalized or deceased and 14 days after onset/report.

#### **COVID- 19 VACCINE DATA**

	Dec 17 – Dec 23	Total Number
Doses Received	89,600	122,750
Doses Administered	27,472	29,725

Source: COVID-19 Vaccination Reporting Specification Dataset

Oklahoma State Immunization Information System (OSIIS)
Data reflect information entered as of 11:59PM 12/23/2020

#### **COVID-19 VACCINE FRAMEWORK**

#### PHASE 1:

- Long Term Care Residents and Staff
- Health Care Workers providing direct inpatient COVID care
- Public health staff conducting front line COVID-19 pandemic mitigation and control activities
- Oklahoma State Licensed Emergency Medical Technicians and Paramedics

## PHASE 2:

- First Responders
- Health Care Workers providing direct COVID outpatient care and services
- Adults age 65 and older, and adults of any age with comorbidities
- Teachers and staff in Pre-K-12 schools and educational settings
- Staff and residents in congregate locations and worksites
- · Public health staff supporting front line efforts

#### PHASE 3:

- Teachers, students, residents and administrative staff in educational settings (if the vaccine is approved for ages <18 years to receive the vaccine)
- Critical Infrastructure Personnel as specified in the 3<sup>rd</sup> Executive Order

#### PHASE 4:

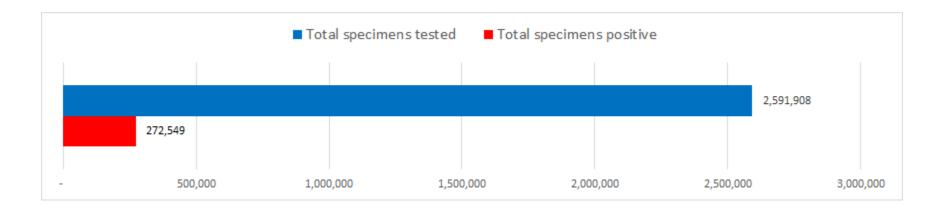
Open to all Oklahoma residents

## **DISEASE TESTING**

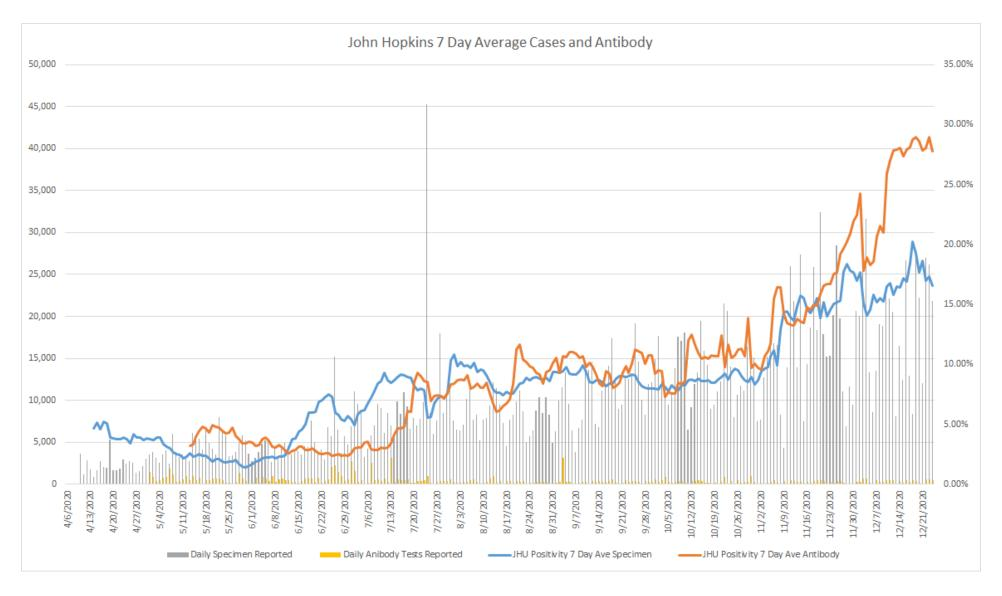
	Dec 18 – Dec 24	Total Number
Specimens tested, count	144,648	2,591,908
Specimens positive, count	21,908	272,549
Percent positive	15.1%	10.5%
Johns Hopkins positivity %	16.6%	10.5%
Antibody tested, count	2,670	106,188
Antibody positive, count	735	8,502
Antibody percent positive	27.5%	8.0%

Source: This data is obtained outside of individual case data reported to the OSDH Acute Disease Service and comes from a daily survey of state and private laboratories and facilities that are performing Covid-19 testing.

Note: Specimen counts may not reflect unique individuals.



## JOHNS HOPKINS 7 DAY AVERAGE POSITIVITY RATE FOR SPECIMEN AND ANTIBODY CASES

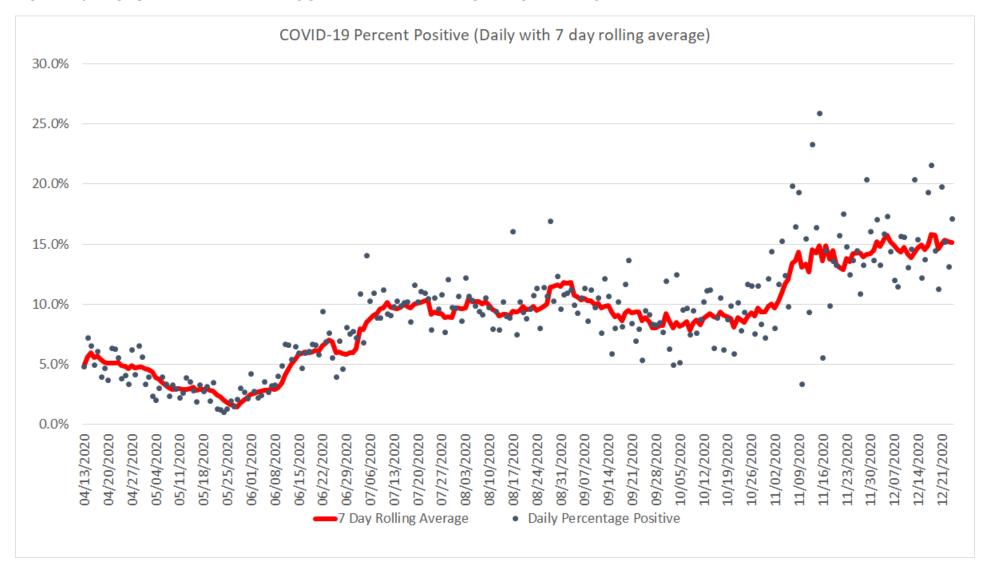


Oklahoma, December 24, 2020

Source: This data is obtained outside of individual case data reported to the OSDH Acute Disease Service and comes from a daily survey of state and private laboratories and facilities that are performing Covid-19 testing.

Note: On July 24, 2020 fourteen labs began reporting to OSDH that had been testing since May 18, 2020.

#### **COVID-19 TESTS DAILY PERCENT POSITIVE WITH 7 DAY ROLLING AVERAGE**



Oklahoma, December 24, 2020

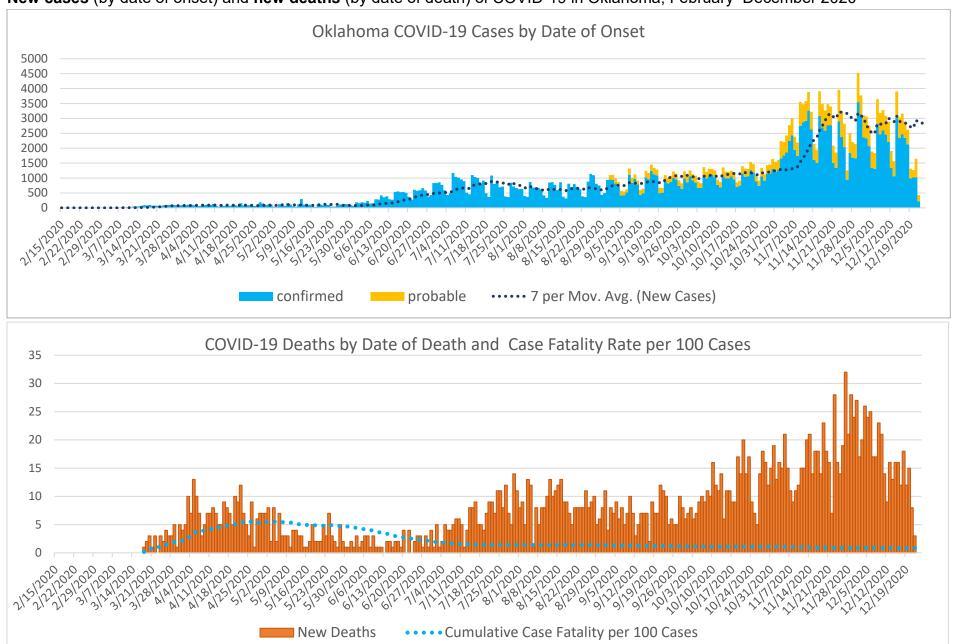
Source: This data is obtained outside of individual case data reported to the OSDH Acute Disease Service and comes from a daily survey of state and private laboratories and facilities that are performing Covid-19 testing.

## **EPIDEMIOLOGICAL ESTIMATES**

	Estimate	Notes / Interpretation
Cases		
Cumulative incidence*	6,912.2 (per 100,000 persons)	From March 7 to December 17, there were about 6,912 (per 100,000) new cases of COVID-19 in Oklahoma.
Absolute change in cumulative incidence from previous week	40.5 (per 100,000 persons)	Compared to December 11 – December 17 there were 40 (per 100,000) more cases of COVID-19 reported in Oklahoma during the past week (Dec 18– Dec 24).
Disease Severity		
Case-fatality risk (crude)	0.9%	The estimate is not adjusted for the lag time from reporting to death (i.e., delay between the time someone dies and the time their death is reported). The fatality estimate could be lower due to cases that were undiagnosed or had milder symptoms.
Cumulative Hospitalization rate (overall)	403.5 (per 100,000 persons)	About 403 people per 100,000 have ever been hospitalized for COVID-19 during this outbreak.

#### **CASES AND DEATHS**

New cases (by date of onset) and new deaths (by date of death) of COVID-19 in Oklahoma, February–December 2020



Please note the different axes for new cases (top—from 0 to 5,000 for new cases) and new deaths (bottom—from 0 to 35 for new deaths). Additionally, a 7 day lag has been applied to the trend line based on information collected to-date for 7/19 and 7/25 where within 7 days of onset date approximately 80% of the cases had been reported.

# **DEMOGRAPHIC INFORMATION AS OF DECEMBER 24, 2020**

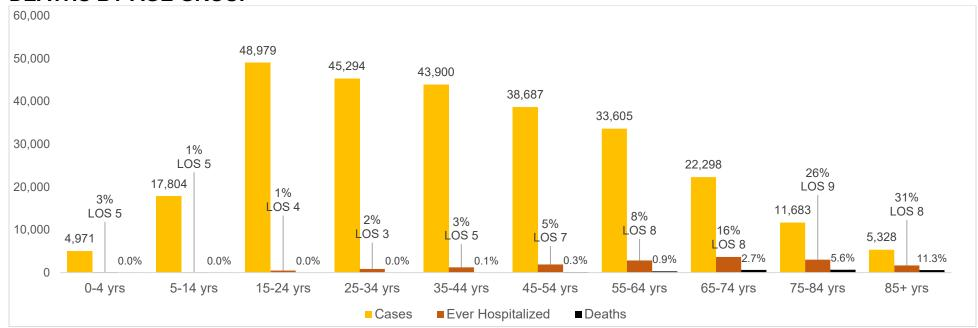
	Case		Deaths		Cumulative Incidence Rate <sup>2</sup>	Cumulative Mortality Rate	
	count (%) <sup>1</sup> count (%) <sup>1</sup>			Wiortailty Rate			
Oklahoma	272,5	53	23	328	6,912.2	59.0	
Gender							
Male	129,014	(47.3)	1301	(55.9)	6,605.8	66.6	
Female	143,539	(52.7)	1027	(44.1)	7,212.9	51.6	
Unknown	0	(0.0)	0	(0.0)			
Age group							
Under 1- 4	4,971	(1.8)	1	(0.0)	1,908.8	0.4	
5-14	17,804	(6.5)	1	(0.0)	3,309.9	0.2	
15-24	48,979	(18.0)	3	(0.1)	9,106.8	0.6	
25-34	45,294	(16.6)	16	(0.7)	8,338.1	2.9	
35-44	43,900	(16.1)	35	(1.5)	8,952.1	7.1	
45-54	38,687	(14.2)	106	(4.6)	8,404.6	23.0	
55-64	33,605	(12.3)	303	(13.0)	6,810.3	61.4	
65-74	22,298	(8.2)	611	(26.2)	6,217.3	170.4	
75-84	11,683	(4.3)	652	(28.0)	6,223.9	347.3	
85+	5,328	(2.0)	600	(25.8)	7,279.1	819.7	
Unknown	4	(0.0)		, ,			
Race							
American Indian or Alaska Native	26,349	(9.7)	201	(8.6)	8,577.6	65.4	
Asian or Pacific Islander	5,305	(1.9)	34	(1.5)	5,990.8	38.4	
Black or African American	15,639	(5.7)	144	(6.2)	5,436.2	50.1	
Multiracial/Other	9,453	(3.5)	72	(3.1)	2,284.7	17.4	
White	155,306	(57.0)	1684	(72.3)	5,457.2	59.2	
Unknown	60,501	(22.2)	193	(8.3)	•		
Ethnicity	·	•		•			
Hispanic or Latino	31,264	(11.5)	127	(5.5)	7,286.3	29.6	
Not Hispanic or Latino	168,771	(61.9)	1912	(82.1)	4,802.8	54.4	
Unknown/Other	72,518	(26.6)	289	(12.4)			
Dercentages may not add up to 100 due to rounding	•	•		•			

Percentages may not add up to 100 due to rounding.
 Rate per 100,000 population

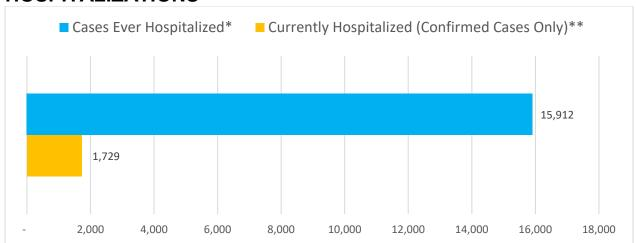
## AGE DISTRIBUTION OF NEW CASES/DEATHS FROM DECEMBER 11- DECEMBER 17

Age group	New Cases	Percentage	New Deaths	Percentage
Under 1- 4	378	1.6%	1	0.5%
5-14	1,782	7.3%	0	0.0%
15-24	3,914	16.1%	0	0.0%
25-34	4,039	16.6%	2	1.1%
35-44	3,998	16.4%	4	2.2%
45-54	3,624	14.9%	11	6.0%
55-64	3,114	12.8%	31	16.8%
65-74	2,048	8.4%	49	26.6%
75-84	1,008	4.1%	53	28.8%
85+	442	1.8%	33	17.9%

# CUMULATIVE CASES, PERCENT HOSPITALIZED, AVERAGE LENGTH OF STAY (OCT CASES) AND DEATHS BY AGE GROUP



### **HOSPITALIZATIONS**

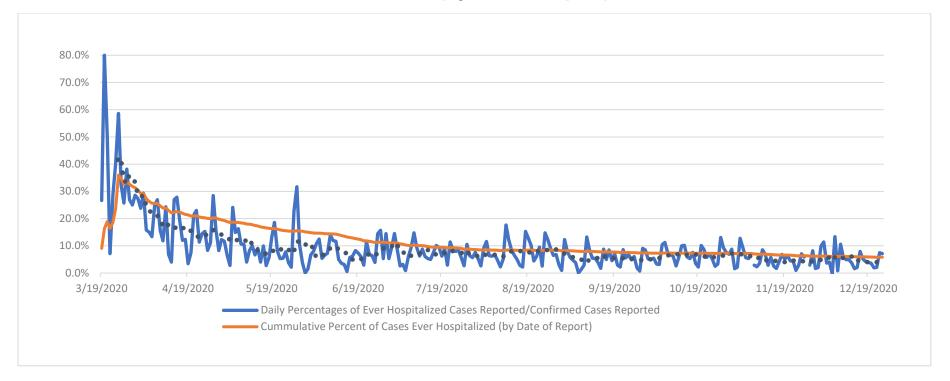


**15,912 Ever Hospitalized Cases** (includes discharged, deceased, currently hospitalized and recovered).

Average age of cases hospitalized: 62.3

Average age of cases not hospitalized: 39.3

# PERCENT OF CASES EVER HOSPITALIZED (by date of report)



<sup>\*</sup>Ever hospitalized includes discharged, deceased, currently hospitalized and recovered as of 12/24/2020.

<sup>\*\*</sup>Source OSDH Beds Survey. Note, facility response rate of 81% on 12/24/2020. This total reflects all cases as reported by Acute, Focus, Rehabilitation and Tribal facilities that responded to the survey on this date.

.....

# AT-RISK SETTINGS HEALTHCARE & NON-HEALTHCARE

Status	Non-Healthcare Worker count (%)	Healthcare Worker count (%)
Active	34,306 (13.1)	952 (8.3)
Deceased	2,307 (0.9)	21 (0.2)
Recovered	224,484 (86.0)	10,483 (91.5)
Total	261,097	11,456

## CORRECTIONAL FACILITIES<sup>1</sup>

	Cases (%)	Deaths (%)			
Inmates	3,985 (78.3)	31 (91.2)			
Staff	1,102 (21.7)	3 (8.8)			
Total	5,087	43			

<sup>&</sup>lt;sup>1</sup>Correctional facilities include prisons, jails, and juvenile detention center

# LONG TERM CARE (LTC) FACILITIES<sup>2,3</sup>

	Cases (%)	Deaths (%)
Residents	5,812 (62.7)	723 (99.3)
Staff	3,454 (37.3)	5 (0.7)
Total	9,266	728

<sup>&</sup>lt;sup>2</sup>Long term care facility or nursing home.

Detailed counts of LTC Cases by County and Facility can be found at the end of this report.

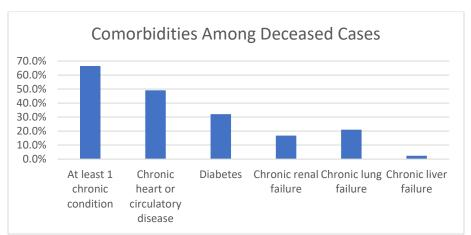
<sup>&</sup>lt;sup>3</sup>Data as of 12/22/2020

.....

## **COMORBIDITIES AMONG DECEASED CASES**

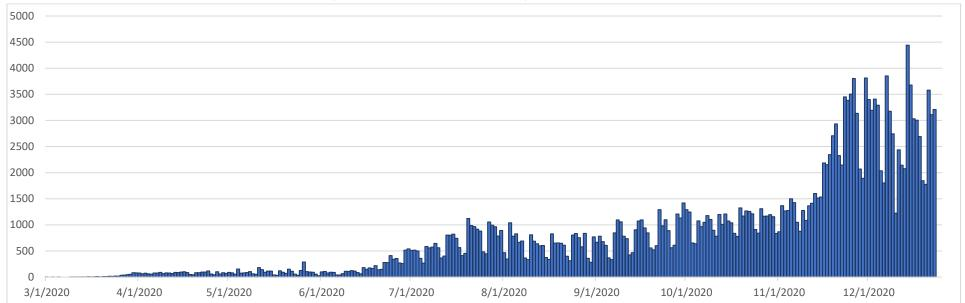
Comorbidities	Number (%)
At least 1 chronic condition <sup>3</sup>	1,546 (66.4)
Chronic heart or circulatory disease	1,144 (49.1)
Diabetes	747 (32.1)
Chronic renal failure	390 (16.8)
Chronic lung failure	488 (21.0)
Chronic liver failure	55 (2.4)

<sup>&</sup>lt;sup>3</sup>Chronic conditions include; chronic heart or circulatory disease, diabetes, chronic lung failure, chronic liver failure and renal failure.



# **RECOVERED CASES**

Distribution of recovered cases of COVID-19, March - December 2020, Oklahoma



Note: A recovered case is an individual currently not hospitalized or deceased AND 14 days after the onset of symptoms

## **IMPACT OF MASK MANDATES**

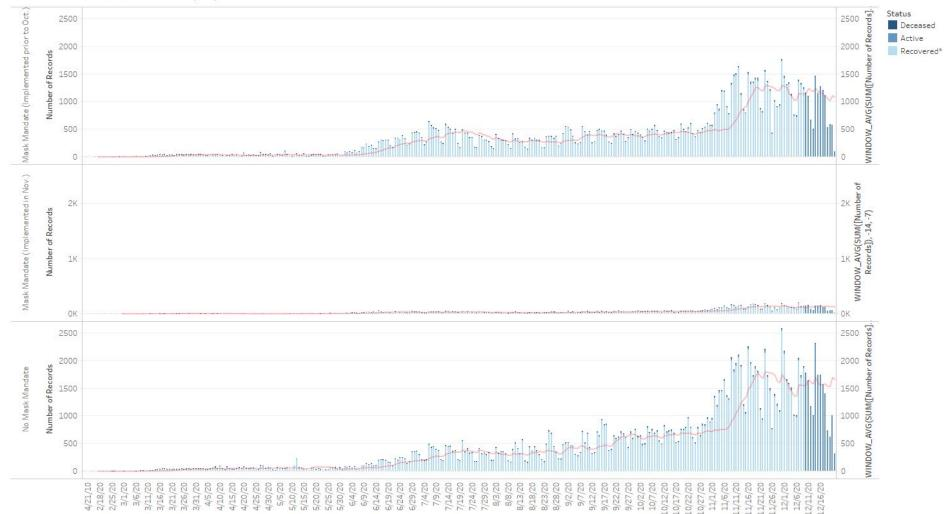
There are several important factors to consider in examining the data on case rates in mask mandate communities vs. those without:

- 1. As can be seen in this week's figure, there have been several municipalities adopt a mask mandate recently. Because mask usage prevents new infections but does not impact those currently in the incubation period, it is not appropriate to include these recent additions in the same group as communities that adopted mandates prior to October. Indeed, it is likely that increasing disease rates in these communities influenced the decision to adopt mandates.
- 2. The percentage change in case rates provided represent only a comparison from one single day to another. The full difference in rates can only be estimated by comparing data on all days within the period of interest. Such analysis is beyond the scope of this summary.
- 3. Mask mandates have been implemented primarily in densely populated metropolitan areas. Experience has shown that, in absence of mitigation efforts, such urban areas will have higher rates of disease transmission than in less populated areas. This can be observed in the graph above in the period before mid-July. The rate of increase was clearly higher in those communities that eventually adopted mask mandates. If urban populations have rates at or below those of less populated areas, it is likely that mitigation efforts are having a beneficial impact. Of course, mask mandates are not the only mitigation effort being employed, and it is not possible to determine what effect that alone has.

	7 Day Averag						Change 8/1 to	•
	1-Aug	1-Sep	1-Oct	1-Nov	1-Dec	22-Dec	12/22	to 12/22
Mask Cities (Prior to Oct.)	331	291	379	478	1,273	1,077	225%	125%
per 100,000 Pop'l	20.5	18.1	23.5	29.7	79.0	66.8		123/0
Mask Cities (Nov.)	25	21	37	48	146	125	400%	160%
per 100,000 Pop'l	17.7	14.9	26.2	34.0	103.3	88.4		100%
No Mask Areas	319	386	629	718	1,677	1,656	419%	131%
per 100,000 Pop'l	14.5	17.5	28.5	32.6	76.1	75.1		131/0
Mask (Priorto Oct.) vs No Mask Incidence Difference	42%	3%	-18%	-9%	4%	-11%		

# **IMPACT OF MASK MANDATES (continued)**

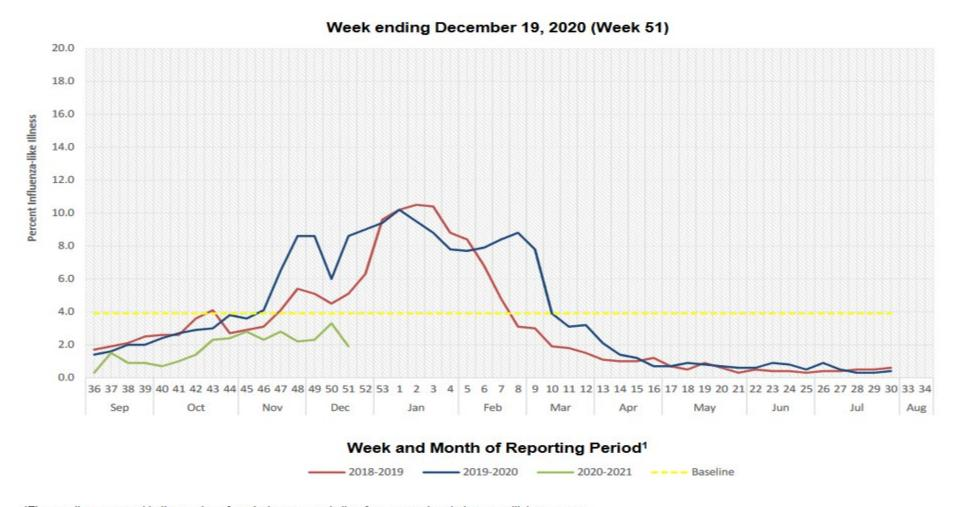
Status by Date of Onset as of 12/24/2020



The trends of sum of Number of Records and WINDOW\_AVG(SUM([Number of Records]), -14, -7) for Event Dt Day broken down by Mask Mandate. For pane Sum of Number of Records: Color shows details about Status. The view is filtered on Status, which keeps Active, Deceased and Recovered\*.

#### SYMPTOMS CRITERIA

# WEEKLY PERCENT OF INFLUENZA-LIKE ILLNESS BASED ON TOTAL PATIENT VISITS TO SENTINEL CLINICIANS, OKLAHOMA VIRAL RESPIRATORY ILLNESS SURVEILLANCE SYSTEM, 2018-2021



<sup>1</sup>These units correspond to the number of weeks in a year and allow for a comparison between multiple seasons.

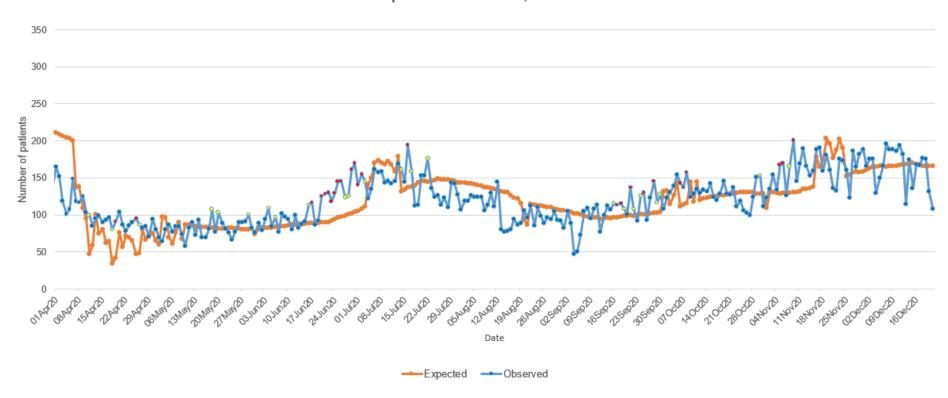
**Interpretation**: Data on Influenza-Like Illness (ILI) decreased to 3.3% of outpatient visits exhibiting fever with cough or sore throat. This week's value of 3.3% is below Oklahoma's baseline ILI of 3.9%.

Note: Data current up to week ending December 19, 2020 (Week 51).

**Source:** <a href="https://oklahoma.gov/content/dam/ok/en/health/health2/aem-documents/prevention-and-preparedness/acute-disease-service/disease-information/flu-view">https://oklahoma.gov/content/dam/ok/en/health/health2/aem-documents/prevention-and-preparedness/acute-disease-service/disease-information/flu-view</a>

### **COVID-19 RELATED EMERGENCY DEPARTMENT VISITS**

Oklahoma State Syndromic Surveillance of COVID-19 related ED Visits April 1- December 21, 2020



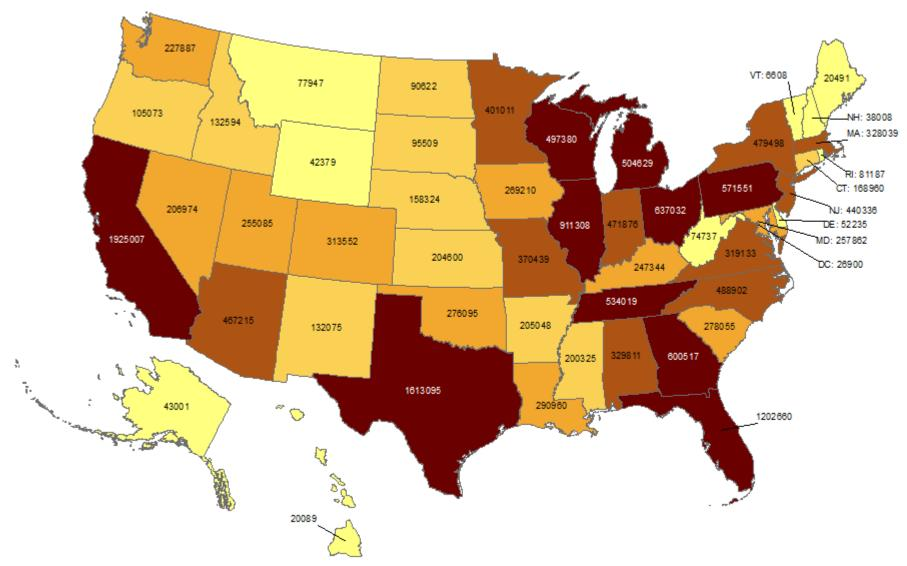
**Interpretation**: Data from syndromic surveillance shows that the number of COVID-19 related emergency department visits has been within the expected range for the past 2 weeks as indicated by the blue dots on the observed line.

.....

## **OKLAHOMA IN COMPARISON**

# **Total number of reported COVID-19 cases**

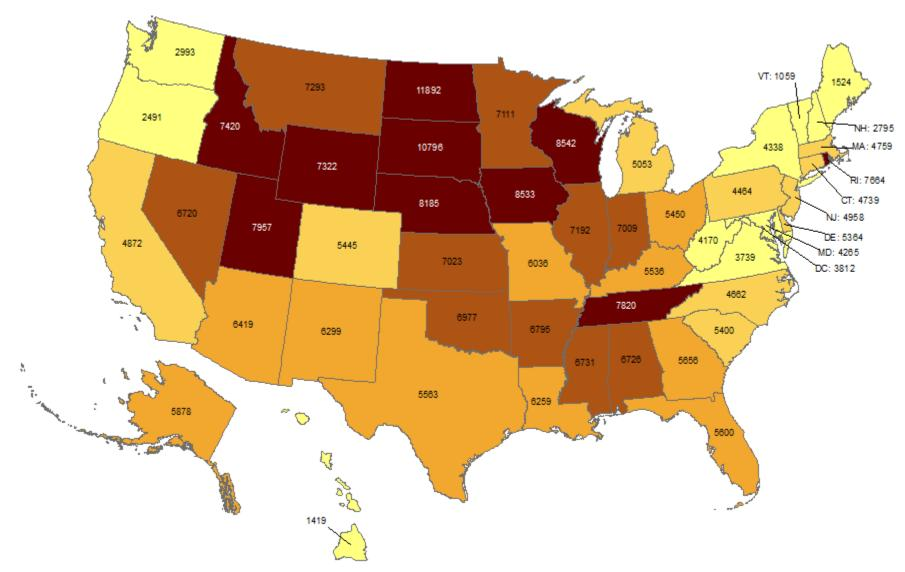
Oklahoma ranks **24** (out of all States and DC) in the total number of reported COVID-19 cases in the US.



Data from CDC. Available at <a href="https://www.cdc.gov/covid-data-tracker/index.html">https://www.cdc.gov/covid-data-tracker/index.html</a> Data as of December 23, 2020

# **Cumulative incidence of reported COVID-19 cases**

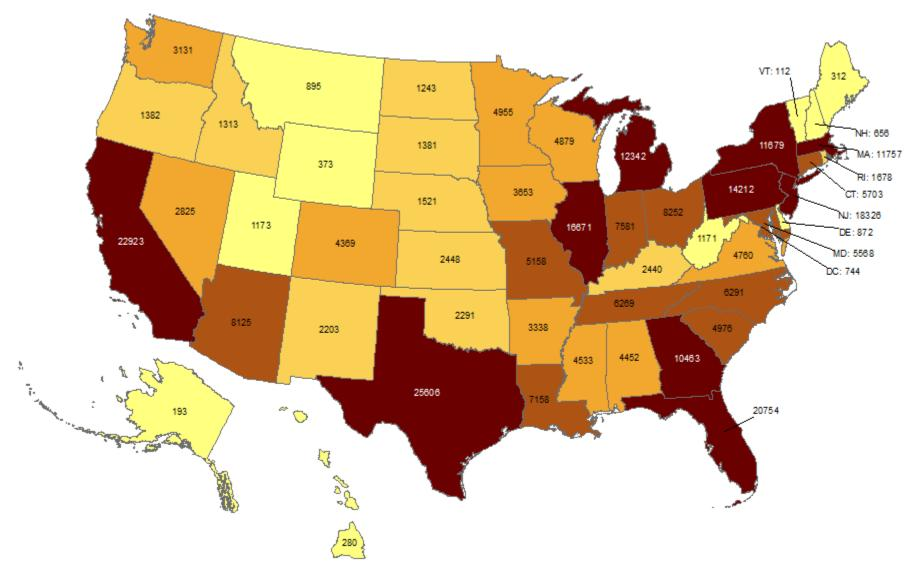
Oklahoma ranks 16 (out of all States and DC) in the cumulative incidence (per 100,000 persons) of reported COVID-19 cases in the US.



Data from CDC. Available at <a href="https://www.cdc.gov/covid-data-tracker/index.html">https://www.cdc.gov/covid-data-tracker/index.html</a> Data as of December 23, 2020

# **Total number of reported COVID-19 deaths**

Oklahoma ranks  $\bf 33$  (out of all States and DC) in the total number of reported COVID-19 deaths in the US.

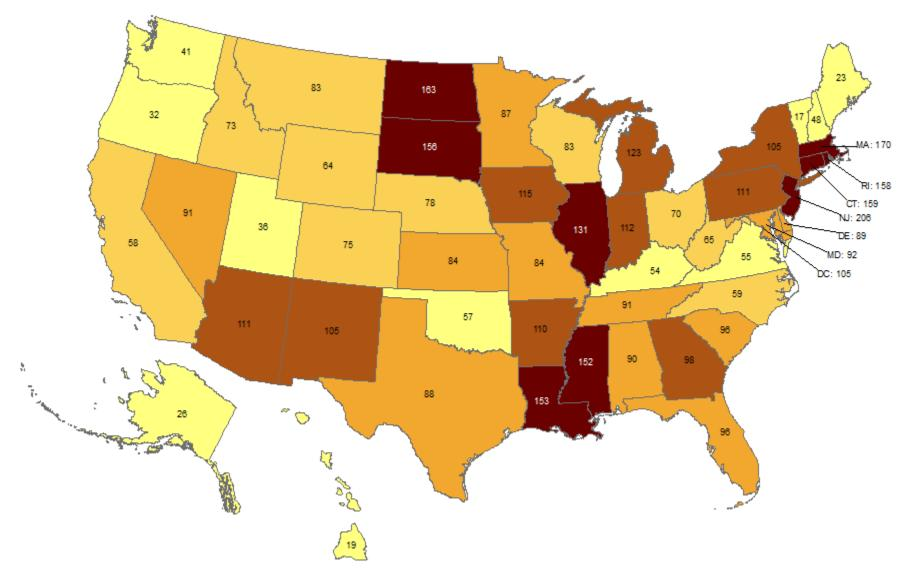


Data from CDC. Available at https://www.cdc.gov/covid-data-tracker/index.html Data as of December 23, 2020

NOTE: CDC numbers include both Confirmed and Probable cases.

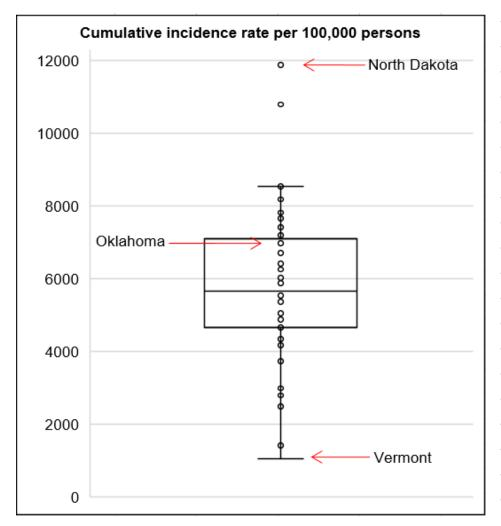
# **Cumulative death rate of reported COVID-19 cases**

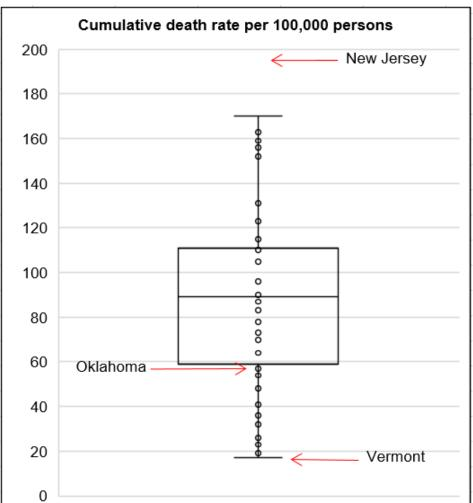
Oklahoma ranks 41 (out of all States and DC) in the cumulative death rate (per 100,000 persons) of reported COVID-19 cases in the US.



Data from CDC. Available at <a href="https://www.cdc.gov/covid-data-tracker/index.html">https://www.cdc.gov/covid-data-tracker/index.html</a> Data as of December 23, 2020

# Cumulative incidence and cumulative death rate of reported COVID-19 cases





**Interpretation**: Oklahoma has cumulative incidence that is **above the median** of the US and cumulative death rate **below the median** of the US.

.....

## **OKLAHOMA EXCESS DEATH ANALYSIS**

- + indicates observed count above threshold
- Predicted number of deaths from all causes
- threshold for excess deaths

## Weekly number of deaths (from all causes)

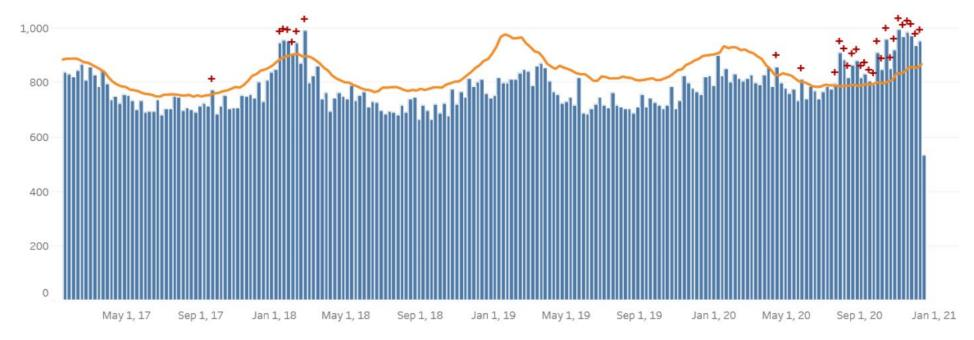


Figure notes: Contains data up to the week-ending date of December 12, 2020. Data in recent weeks are incomplete. Only 60% of the death records are submitted to NCHS within 1-days of the date of death, and completeness varies by jurisdiction.

Source: CDC, National Center for Health Statistics, <a href="https://www.cdc.gov/nchs/nvss/vsrr/covid19/excess">https://www.cdc.gov/nchs/nvss/vsrr/covid19/excess</a> deaths.htm#dashboard, Dec 24, 2020 8AM

.....

# **COVID-19 LTC OR NURSING HOME ASSOCIATED CASES BY COUNTY**

Status as of Midnight December 22 2020

Data are preliminary and are subject to change as cases are processed.

County of Residence	Cases	Recovered**	Deaths
Adair	5	3	0
Alfalfa	4	4	0
Atoka	74	66	3
Beaver	16	13	1
Beckham	89	75	3
Blaine	27	20	0
Bryan	129	102	12
Caddo	143	118	15
Canadian	168	154	5
Carter	30	19	2
Cherokee	110	56	5
Choctaw	84	79	1
Cleveland	540	437	65
Coal	65	56	4
Comanche	147	83	9
Cotton	44	36	6
Craig	35	24	1
Creek	167	130	10
Custer	164	108	19

County of Residence	Cases	Recovered**	Deaths
Delaware	176	138	25
Dewey	9	3	1
Ellis	5	5	0
Garfield	156	139	9
Garvin	37	23	1
Grady	132	111	12
Grant	12	11	1
Greer	50	41	6
Harmon	14	12	0
Harper	2	2	0
Haskell	56	50	3
Hughes	20	20	0
Jackson	104	73	15
Jefferson	20	16	1
Johnston	6	6	0
Kay	146	85	5
Kingfisher	102	94	3
Kiowa	41	33	3
Latimer	20	14	2
Le Flore	188	173	12
Lincoln	128	102	21
Logan	96	84	1
Love	26	23	0

County of Residence	Cases	Recovered**	Deaths
Major	70	62	3
Marshall	17	12	0
Mayes	70	42	2
McClain	108	93	6
McCurtain	96	71	16
McIntosh	99	58	4
Murray	31	31	0
Muskogee	217	155	14
Noble	133	128	1
Nowata	49	49	0
Okfuskee	11	10	0
Oklahoma	1,607	1,357	145
Okmulgee	69	67	0
Osage	72	57	8
Ottawa	214	174	5
Pawnee	81	16	1
Payne	130	115	4
Pittsburg	185	161	15
Pontotoc	51	43	1
Pottawatomie	177	141	7
Pushmataha	41	37	4
Roger Mills	1	1	0
Rogers	368	269	40

County of Residence	Cases	Recovered**	Deaths
Seminole	97	89	3
Sequoyah	72	64	2
Stephens	128	93	3
Texas	66	59	5
Tillman	28	25	2
Tulsa	919	721	104
Wagoner	96	81	12
Washington	264	219	34
Washita	26	18	1
Woods	32	28	1
Woodward	54	48	3
Total	9,266	7,435	728

<sup>\*\*</sup>Recovered: Currently not hospitalized or deceased and 14 days after onset/report.

## COVID-19 LTC OR NURSING HOME ASSOCIATED CASES BY FACILITY

Status as of Midnight December 22, 2020

Data are preliminary and are subject to change as cases are processed.

Facility	Cases	Recovered**	Deaths
Aberdeen Heights Assisted Living Community	10	7	0
Aberdeen Memory Care of Tulsa	6	3	2
Accel at Crystal Park	29	18	6
Ada Care Center	4	2	0
Adams PARC Post Acute Recovery Center	100	83	14
Albert Hall	7	7	0
Ambassador Manor Nursing Center	21	12	4
Anadarko Nursing & Rehab	32	27	1
Antlers Manor	1	1	0
Arbor House Assisted Living Center - Norman	12	8	1
Arbor House Assisted Living Center of Mustang	33	27	3
Arbor House Reminisce	34	28	4
Arbor Village	8	8	0
Artesian Home	6	6	0
Ash Street Place	3	3	0
Ashbrook Village	5	4	0
Aspen Health and Rehab	9	7	0
Atoka Manor	70	61	3
Autumn Leaves of Edmond	34	30	4
Autumn Leaves of Southwest Oklahoma City	3	2	1

Facility	Cases	Recovered**	Deaths
Autumn Leaves of Tulsa	1	1	0
Avondale Cottage of Pryor	1	1	0
Avonlea Cottage of Seminole	15	14	0
Avonlea Cottage of Shawnee, LLC	9	8	0
Ayers Nursing Home	17	11	3
Ballard Nursing Center	24	20	1
Baptist Village of Hugo	60	56	1
Baptist Village of Oklahoma City	48	41	5
Baptist Village of Owasso	16	15	0
Barnsdall Nursing Home	2	2	0
Bartlesville Assisted Living	23	20	0
Bartlesville Health and Rehabilitation Community	104	80	20
Beacon Ridge	5	5	0
Beadles Nursing Home	27	25	1
Beare Manor	1	1	0
Beaver County Nursing Home	17	14	1
Belfair of McAlester	10	9	0
Belfair of Shawnee	1	1	0
Bell Avenue Nursing Center	19	16	2
Bellarose Senior Living	1	1	0
Bellevue Health and Rehabilitation	91	75	10
Betty Ann Nursing Center	3	2	0
Beverly Place	1	0	0

Facility	Cases	Recovered**	Deaths
Billings Fairchild Center, Inc	129	127	0
Binger Nursing and Rehabilitation	57	46	10
Blue Ridge Place	1	1	0
Blue River Healthcare, Inc	1	1	0
Boyce Manor Nursing Home	13	12	0
Bradford Village Healthcare Center: Nursing Home	14	9	1
Brentwood Extended Care & Rehab	16	10	0
Broadway Living Center	3	1	1
Broadway Manor Nursing Home	39	28	4
Broken Arrow Assisted Living	6	5	1
Broken Arrow Nursing Home, Inc.	32	28	4
Broken Bow Nursing Home	56	41	11
Brookdale Ada	1	0	0
Brookdale Bartlesville North	18	15	3
Brookdale Bartlesville South	9	9	0
Brookdale Broken Arrow	10	8	2
Brookdale Cedar Ridge	6	6	0
Brookdale Chickasha	19	16	3
Brookdale Claremore	3	2	0
Brookdale Durant	26	21	1
Brookdale Edmond Santa Fe	3	3	0
Brookdale Muskogee	21	9	5
Brookdale Norman	1	1	0

Facility	Cases	Recovered**	Deaths
Brookdale Shawnee	1	0	1
Brookdale Stillwater	3	1	0
Brookdale Tulsa 71st and Sheridan	65	51	12
Brookdale Tulsa Midtown	6	2	0
Brookdale Tulsa South	5	4	0
Brookdale Village	3	3	0
Brookdale Weatherford	9	5	1
Brookridge Retirement Community	5	3	0
Brookside Nursing Center	7	7	0
Brookwood Skilled Nursing and Therapy	6	3	1
Burford Manor	11	11	0
Callaway Nursing Home	11	11	0
Capitol Hill Skilled Nursing and Therapy	46	39	7
Carnegie Nursing Home, Inc.	39	31	3
Cedar Creek Nursing Center	10	7	0
Cedar Crest Manor	5	5	0
Cedarcrest Care Center	46	38	6
Center of Family Love	7	7	0
Chandler Therapy & Living Center, LLC	53	43	9
Checotah Nursing Center	3	2	0
Cherokee County Nursing Center	42	10	0
Chickasha Nursing Center, Inc	11	9	1
Chisholm Trail Assisted Living	7	6	0

Facility	Cases	Recovered**	Deaths
Choctaw Nation Nursing Home	36	32	4
Cimarron Nursing Center	14	11	1
Cimarron Pointe Care Center	26	22	1
Claremore Skilled Nursing and Therapy	11	10	0
Cleveland Manor Nursing & Rehab	39	7	1
Clinton Therapy & Living Center	1	1	0
Colonial Manor II	13	11	0
Colonial Manor Nursing Home	23	19	2
Colonial Park Manor, LLC	4	4	0
Colonial Terrace Care Center	3	3	0
Community Health Care of Gore	8	7	0
Community Health Center	10	9	1
Copp's Residential Care, Inc	1	1	0
Cordell Christian	6	6	0
Corn Heritage Village and Rehab	17	13	1
Corn Heritage Village and Rehab of Weatherford	38	31	4
Cottonwood Creek Skilled Nursing & Therapy	12	8	0
Country Club Care	25	15	0
Country Club at Woodland Hills	7	6	0
Country Lane	2	1	0
Country Place	1	1	0
Countryside Estates	4	3	0
Countrywood Assisted Living and Memory Care	12	10	0

Facility	Cases	Recovered**	Deaths
Covenant Living at Inverness	12	11	1
Covenant Living of Bixby	1	1	0
Coweta Manor Nursing Home	64	52	11
Creekside Village	2	2	0
Cross Timbers Nursing and Rehabilitation	46	41	3
Crossroads Residential Care	7	4	1
Dr W F & Mada Dunaway Manor	39	35	3
Drumright Nursing Home	23	11	0
Duncan Assisted Living	12	0	0
Eastgate Village Retirement Center	59	47	2
Eastwood Manor	88	75	0
Edith Kassanavoid Gordon Assisted Living Center	1	1	0
Edmond Healthcare Center	45	36	8
El Reno Post-Acute Rehabilitation Center	4	3	1
Elk City Nursing Center	12	7	1
Elk Crossing	23	16	2
Elkwood Assisted Living and Memory Care	25	22	1
Elmbrook Home	6	5	0
Elmwood Manor Nursing Home	11	11	0
Emerald Care Center Claremore	120	106	6
Emerald Care Center Midwest	25	21	2
Emerald Care Center Southwest LLC	51	48	2
Emerald Care Center Tulsa	10	9	0

Facility	Cases	Recovered**	Deaths
Emerald Square Assisted Living Community	3	3	0
English Village Manor	41	26	6
Enid Senior Care	12	11	1
Epworth Villa Health Services	20	19	1
Eufaula Manor Nursing and Rehabilitation Center	72	42	2
Fairfax Manor	11	10	0
Fairmont Skilled Nursing and Therapy	76	72	4
Fairview Fellowship Home for Senior Citizens, Inc	73	64	2
Family Care Center of Fairland	2	2	0
Family Care Center of Kingston	8	3	0
Featherstone Assisted Living Community of Moore	36	32	4
First Shamrock Care Center	3	3	0
Forest Hills Care and Rehabilitation Center	13	10	1
Forrest Manor Nursing Center	6	6	0
Fort Gibson Nursing Home	12	10	0
Fountain View Manor, Inc	6	6	0
FountainBrook Assisted Living and Memory Support	6	6	0
Four Seasons Rehabilitation & Care	7	5	1
Franciscan Villa	103	89	13
Garland Road Nursing and Rehab Center	8	8	0
Gatesway Foundation, Inc	3	3	0
Glade Avenue Assisted Living	2	2	0
Glade Avenue South	6	2	2

Facility	Cases	Recovered**	Deaths
Glenhaven Retirement Village	22	20	2
Glenwood Healthcare	17	13	4
Go Ye Village Continuum of Care Retirement Community	5	3	2
Golden Age Nursing Home of Guthrie, LLC	74	64	1
Golden Oaks Village	28	22	5
Grace Living Center - Clinton	5	4	0
Grace Living Center - Jenks	20	15	4
Grace Living Center - Norman	88	73	12
Grace Living Center - Stillwater	12	11	0
Grace Living Center - Tahlequah East Shawnee	1	1	0
Gracewood Health and Rehab	42	32	6
Gran Grans Place	1	1	0
Grand Lake Villa	31	19	6
Grandwood Assisted Living, LC	38	33	3
Green Country Care Center	20	16	3
Green Country Village Assisted Living Center	4	3	0
Green Tree at Sand Springs	4	1	0
Greenbrier Nursing Home	10	9	0
Greenbrier Village Residential Living, LLC	2	2	0
Gregston Nursing Home, Inc.	8	7	0
Grove Nursing Center	82	66	16
Harrah Nursing Center	44	39	3
Haskell County Nursing Center, Inc	52	46	3

Facility	Cases	Recovered**	Deaths
Hays House	36	36	0
Heartsworth Center for Nursing and Rehabilitation	33	24	2
Heartsworth House Assisted Living	1	1	0
Heatheridge Residential Care Center	1	1	0
Heavener Nursing & Rehab	53	43	7
Hennessey Nursing & Rehab	75	73	2
Henryetta Community Skilled Healthcare & Rehab	3	3	0
Hensley Nursing & Rehab	30	27	2
Heritage Assisted Living	3	3	0
Heritage Community	28	25	2
Heritage Hills Living & Rehabilitation Center	2	1	0
Heritage Manor	29	28	1
Heritage Park	6	4	1
Heritage Point of Tulsa	1	1	0
Heritage Villa Nursing Center	13	12	0
Heritage Village Nursing Home	6	6	0
Heritage at Brandon Place Health and Rehabilitation	52	43	4
High Cedar Residential Care	1	0	0
Higher Call Nursing Center	21	1	0
Highland Park Health Care	6	6	0
Hill Nursing Home, Inc	16	13	1
Hillcrest Manor Nursing Center	6	3	1
Hillcrest Nursing Center	20	18	1

Facility	Cases	Recovered**	Deaths
Hobart Nursing & Rehab	20	18	1
Holiday Heights Nursing Home	9	4	1
Homestead Residential Care	1	0	0
Homestead of Bethany, LLC	8	7	0
Homestead of Hugo	21	20	0
Homestead of Owasso	1	1	0
Ignite Medical Resort Norman, LLC	45	34	6
Ignite Medical Resort OKC	96	85	11
Iris Memory Care of Edmond	6	6	0
Jacquelyn House	1	0	0
Jan Frances Care Center	9	8	0
John H. Johnson Care Suites	3	3	0
Kenwood Manor	19	17	1
Kingwood Skilled Nursing and Therapy	18	2	0
Lake Country Nursing Center	28	25	0
Lake Drive Care and Rehabilitation Center	39	39	0
Lakeland Manor, Inc	9	7	1
Lakeview Nursing & Rehab	18	13	2
Landmark of Midwest City Rehabilitation and Nursing	41	34	4
Lane Nursing & Ventilator Care	2	2	0
Latimer Nursing Home	2	1	1
Legacy Village of Stillwater	15	15	0
Legend at 71st St	8	6	1

Facility	Cases	Recovered**	Deaths
Legend at Council Road	5	5	0
Legend at Mingo Road	4	4	0
Legend at Rivendell	56	49	5
Leisure Village Health Care Center	33	14	1
Lexington Nursing Home	10	10	0
Liberty Place	1	1	0
Lindsay Nursing & Rehab	6	6	0
Linwood Village Nursing & Retirement Apts	14	14	0
Lyndale at Edmond	2	2	0
Magnolia Creek Skilled Nursing and Therapy	37	25	7
Mangum Skilled Nursing and Therapy	54	45	6
Maple Lawn Nursing and Rehabilitation	19	16	1
Maplewood Care Center	11	11	0
Marlow Nursing & Rehab	14	13	0
McAlester Nursing & Rehab	41	37	1
McCall's Chapel School, Inc #11	2	2	0
McCall's Chapel School, Inc #13	1	1	0
McCall's Chapel School, Inc #4	1	1	0
McCall's Chapel School, Inc #7	1	1	0
McCall's Chapel School, Inc #8	1	1	0
McCall's Chapel School, Inc #9	1	1	0
McLoud Nursing Center	3	3	0
McMahon-Tomlinson Nursing Center	20	17	2

Facility	Cases	Recovered**	Deaths
Meadow Brook Residential Care	26	25	0
Meadowbrook Nursing Center	18	3	0
Meadowlake Estates	78	73	4
Meadowlakes Retirement Village	1	1	0
Medical Park West Rehabilitation	7	4	2
Medicallodges Dewey	4	4	0
Meeker Nursing Center	45	31	11
Memorial Heights Nursing Center	24	17	4
Memorial Nursing Center	25	23	1
Memory Care Center at Emerald	4	3	0
Meridian Nursing Home	4	4	0
Miami Nursing Center, LLC	79	73	3
Mid-Del Skilled Nursing and Therapy	25	22	0
Mitchell Manor	51	49	2
Monroe Manor	11	9	0
Montereau, Inc Assisted Living	3	3	0
Montereau, Inc LTC/SNF	5	5	0
Montevista Rehabilitation and Skilled Care	10	3	2
Mooreland Heritage Manor	20	19	0
Muscogee (Creek) Nation Skilled Nursing Facility	1	1	0
Muskogee Nursing Center	14	7	0
New Hope Retirement & Care Center	2	1	0
Noble Health Care Center	14	14	0

Facility	Cases	Recovered**	Deaths
North County Assisted Living	5	2	0
North County Center for Nursing and Rehabilitation	11	1	1
North Winds Living Center	1	1	0
Northhaven Place	10	8	1
Northwest Nursing Center	2	2	0
Nowata Nursing Center	1	0	0
Oak Hills Living Center	15	14	1
Oakridge Home	1	1	0
Oakridge Nursing Center	54	43	5
Okemah Care Center	1	1	0
Oklahoma Methodist Manor	22	17	2
Oklahoma Veterans Center, Ardmore Division	3	2	0
Oklahoma Veterans Center, Claremore Division	221	139	35
Oklahoma Veterans Center, Clinton Division	124	72	13
Oklahoma Veterans Center, Lawton-Ft. Sill Division	20	16	0
Oklahoma Veterans Center, Norman Division	76	50	21
Oklahoma Veterans Center, Sulfur Division	15	14	0
Oklahoma Veterans Center, Talihina Division	24	19	3
Osage Nursing Home, LLC	4	4	0
Oxford Glen at Owasso	15	9	1
Perry Green Valley Nursing Center, LLC	9	6	1
Pleasant Valley Health Care Center	9	7	0
Pocola Health & Rehab	56	53	3

Facility	Cases	Recovered**	Deaths
Ponca City Nursing and Rehabilitation	45	17	0
Prairie House Assisted Living & Memory Care	6	3	0
Prairie Pointe at Stroud	10	10	0
Primrose Retirement Community of Shawnee	11	10	0
Primrose Retirement Community of Stillwater	3	3	0
Providence House	1	0	0
Providence Place	1	1	0
Purcell Care Center, LLC	16	8	1
Quail Creek Senior Living	23	18	4
Quail Ridge Living Center, Inc (Colcord, OK)	21	17	0
Quail Ridge Senior Living	24	17	6
Quinton Manor Nursing Home	10	10	0
RT 66 Residential Care Home, LLC	6	5	0
Rainbow Health Care Community: Nursing Home	66	56	4
Rambling Oaks (Norman)	24	19	2
Rambling Oaks Courtyard Assisted Living & Memory Care	4	4	0
Ranch Terrace Nursing Home	21	18	2
Ranchwood Nursing Center	30	29	1
Reliant Living Center	11	9	0
Reliant Living Center of Del City	2	2	0
River Oaks Skilled Nursing	41	40	1
Riverside Health Services LLC	3	3	0
Robert M Greer Center	1	1	0

Facility	Cases	Recovered**	Deaths
Rolling Hills Care Center	22	19	1
Ruth Wilson Hurley Manor	70	61	4
Saint Simeons Episcopal Home	17	17	0
Sand Plum Assisted Living Community	2	1	0
Sand Springs Nursing and Rehabilitation	5	5	0
Seiling Nursing Center	7	4	1
Seminole Care and Rehabilitation Center	74	67	3
Seminole Pioneer Nursing Home	1	1	0
Senior Star The Brook	3	3	0
Senior Suites Healthcare	9	8	1
Senior Village	9	6	0
Sequoyah East Nursing Center, LLC	13	13	0
Sequoyah Manor	44	37	1
Sequoyah Pointe Living Center	20	19	0
Shady Rest Care Center	26	15	0
Shanoan Springs Nursing and Rehabilitation	53	48	3
Share Medical Center	2	2	0
Shattuck Nursing Center	4	4	0
Shawn Manor Nursing Home	1	1	0
Shawnee Care Center	28	3	0
Shawnee Colonial Estates Nursing Home	69	62	6
Sherwood Manor Nursing Home	9	5	1
Sienna Extended Care & Rehab	36	35	1

Facility	Cases	Recovered**	Deaths
Skiatook Nursing Home	42	35	6
Sommerset Neighborhood	1	1	0
South Park East	44	39	1
South Pointe Rehabilitation and Care Center	170	147	13
Southbrook Healthcare, Inc.	4	2	1
Southern Hills Rehabilitation Center	74	63	10
Southern Oaks Care Center	44	7	0
Southern Plaza Assisted Living and Memory Care	28	25	0
Southern Pointe Living Center	40	31	5
Spanish Cove Housing Authority	9	9	0
Spiro Nursing Home, Inc.	34	34	0
St. Ann's Skilled Nursing and Therapy	83	67	15
St. Katharine Drexel Retirement Center	7	6	0
Stonecreek Assisted Living and Memory Care	1	0	0
Storey Oaks	48	46	0
Stroud Health Care Center South	7	6	0
Summers Healthcare, LLC	10	7	0
Sunset Estates of Purcell	67	63	4
Tamarack Retirement Center	18	14	2
Teal Creek Assisted Living & Memory Care	4	4	0
Tealridge Assisted Living	9	8	0
Temple Manor Nursing Home	42	35	5
Ten Oaks Place	4	3	0

Facility	Cases	Recovered**	Deaths
The Arbors Assisted Living Center	7	6	0
The Brentwood Senior Living	18	12	1
The Chateau	11	8	1
The Commons	42	41	0
The Commons - AL	1	1	0
The Cottage Extended Care	10	8	1
The Courtyards at Claremore Assisted Living	7	5	1
The Courtyards at Magnolia Creek	9	9	0
The Fountains at Canterbury Health Center	29	24	1
The Gardens	2	1	0
The Gardens at Rivermont	1	1	0
The Golden Rule Home	43	41	0
The Grand at Bethany Skilled Nursing and Therapy	4	3	0
The Health Center at Concordia	27	23	1
The Health Center at Concordia ALC	7	7	0
The Heaven House Elmwood	1	1	0
The Highlands at Owasso	17	12	2
The King's Daughters & Sons Nursing Home	10	10	0
The Lakes	8	6	1
The Linden at Stonehaven Square	12	7	4
The Living Center	30	25	3
The Lodge at Brookline	2	0	0
The Mansion at Waterford	21	19	2

Facility	Cases	Recovered**	Deaths
The Neighborhoods at Baptist Village of Ada	2	2	0
The Neighborhoods at Baptist Village of Elk City	7	7	0
The Oaks Healthcare Center	3	3	0
The Parke Assisted Living	3	3	0
The Regency Skilled Nursing and Therapy	4	4	0
The Renaissance of Stillwater - Assisted Living	3	3	0
The Springs Skilled Nursing and Therapy	35	25	1
The Timbers Skilled Nursing and Therapy	63	52	7
The Veraden	3	2	0
The Villages at Southern Hills	77	60	12
The Willows	1	1	0
The Wilshire Skilled Nursing and Therapy	3	3	0
The Wolfe Living Center at Summit Ridge	13	9	1
Tidwell Living Center	1	0	0
Timberwood Assisted Living & Memory Care	1	1	0
Touchmark at Coffee Creek	5	5	0
Town of Vici Nursing Home	7	2	0
Tulsa Assisted Living and Memory Care	3	3	0
Tulsa Nursing Center	29	26	1
Tuscany Village Nursing Center	22	19	1
Tuttle Care Center	22	20	2
University Park Skilled Nursing & Therapy	54	41	1
University Village	27	23	2

Facility	Cases	Recovered**	Deaths
Via Christi Village Ponca City	57	29	2
Vian Nursing & Rehab, LLC	9	7	1
Victorian Estates	2	2	0
Village Health Care Center	11	11	0
Village Lodge of Ardmore Village	3	2	0
Village at Oakwood	5	4	1
Village on the Park	38	31	6
Villagio of Oklahoma City	1	1	0
Wagoner Health & Rehab	6	6	0
Walnut Grove Living Center	67	53	12
Warr Acres Nursing Center	18	16	1
Washita Valley Living Center	16	3	0
Weatherwood Assisted Living and Memory Care	5	5	0
Wellington Parke, LLC	2	2	0
West Wind Assisted Living	14	12	1
Westbrook Gardens	6	5	1
Westbrook Healthcare, Inc	17	13	1
Westhaven Nursing Home	76	69	2
Westview Cottages	5	4	0
Wewoka Healthcare Center	2	2	0
Wildewood Skilled Nursing and Therapy	5	4	1
Wilkins Health and Rehabilitation Community	17	16	0
Willow Creek Health Care	1	1	0

Facility	Cases	Recovered**	Deaths
Willow Haven Nursing Home	28	24	3
Willow Park Health Care Center	55	15	4
Willowood at Mustang Assisted Living and Memory Care	3	3	0
Wilson Nursing Center	2	0	0
Windridge Nursing and Rehabilitation Center	14	11	2
Windsor Hills Nursing Center	6	3	1
Woodland Park Home, Inc	5	4	0
Woodlands Skilled Nursing & Therapy	2	2	0
Woodward Skilled Nursing and Therapy	31	27	3
York Manor Nursing Home	12	9	2
Zarrow Pointe	10	6	1
Total	9,266	7,435	728

<sup>\*\*</sup>Recovered: Currently not hospitalized or deceased and 14 days after onset/report.

## **ACKNOWLEDGEMENT**

The weekly report is made by possible through the efforts of county and city public health and healthcare professionals.

## **NOTES**

Every effort is made to ensure accuracy and the data is up-to-date for the time period reported.

For daily updates on COVID-19, please visit <a href="https://coronavirus.health.ok.gov/">https://coronavirus.health.ok.gov/</a>

## **DISCLAIMER**

The purpose of publishing aggregated statistical COVID-19 data through the OSDH Dashboard, the Executive Order Report, and the Weekly Epidemiology and Surveillance Report is to support the needs of the general public in receiving important and necessary information regarding the state of the health and safety of the citizens of Oklahoma. These resources may be used only for statistical purposes and may not be used in any way that would determine the identity of any reported cases.