OKLAHOMA COVID-19 WEEKLY REPORT

Weekly Epidemiology and Surveillance Report November 20 - 26, 2020



PURPOSE To provide up-to-date weekly epidemiological data on COVID-19 in Oklahoma.

SNAPSHOT

	Nov 20 - 26	Change ¹	Total
Cases	23,227	18.2%	187,567
Recovered cases ²	20,701	74.8%	152,969
Deaths	116	8.4%	1,704

1. Change from the week of Nov 13-19, 2020.

2. Currently not hospitalized or deceased and 14 days after onset/report.

KEY POINTS

- **23,227** cases were reported in the past week 18.2% increase from the week before (Nov 13 19).
- **116** deaths were reported in the past week 8.4% increase from the week before (Nov 13 19).
- 11,898 (6.3%) cases have been hospitalized
- 2,091,727 specimens have been tested in total

<u>CAS</u>	<u>SES</u>	DEA	<u>THS</u>
Persons aged 50 and over	Females	Persons aged 50 and over	Males
33%	52%	96%	57%
of <u>cases</u>	of <u>cases</u>	of <u>deaths</u>	of <u>deaths</u>

The average age of cases was 40 years.

The youngest case was **less than a year old** and the oldest case was **100+ years**.

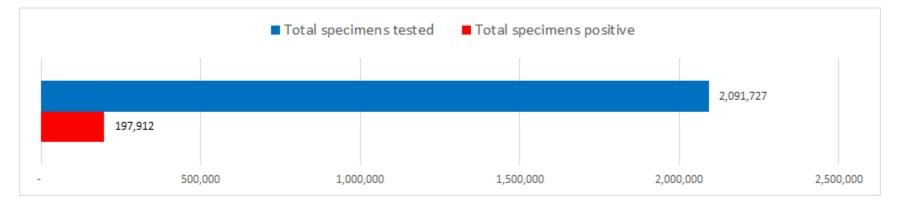
The average age of individuals who died was 75 years.

The youngest individual to die from COVID-19 was less than 15 years and the oldest was **100+ years**.

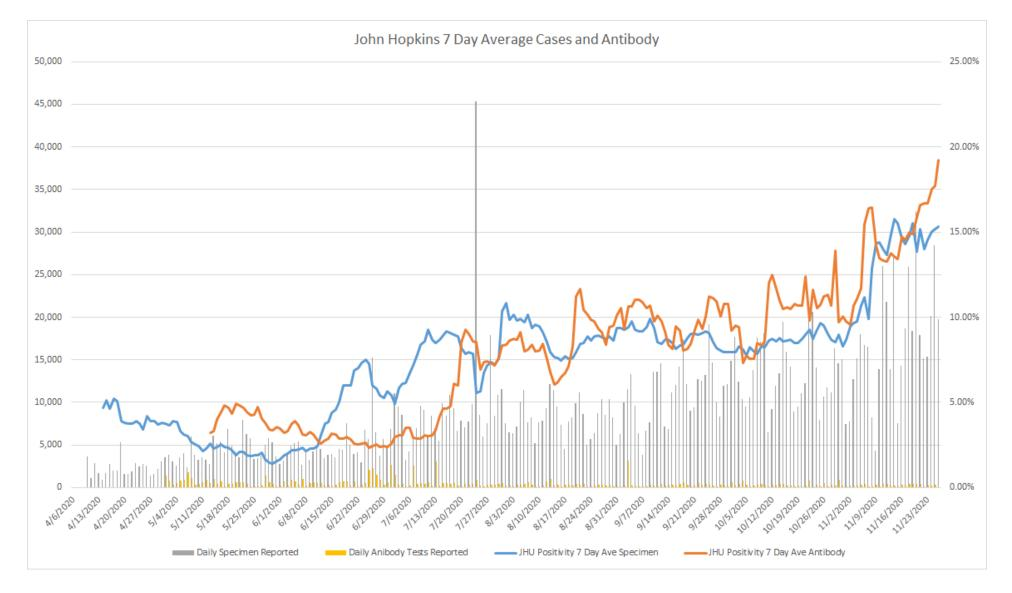
DISEASE TESTING

	Nov 20 – Nov 26	Total Number
Specimens tested, count	149,125	2,091,727
Specimens positive, count	21,317	197,912
Percent positive	14.3%	9.5%
Johns Hopkins positivity %	15.3%	9.0%
Antibody tested, count	2,186	97,315
Antibody positive, count	420	6,248
Antibody percent positive	19.2%	6.4%

Source: This data is obtained outside of individual case data reported to the OSDH Acute Disease Service and comes from a daily survey of state and private laboratories and facilities that are performing Covid-19 testing. Note: Specimen counts may not reflect unique individuals.



JOHNS HOPKINS 7 DAY AVERAGE POSITIVITY RATE FOR SPECIMEN AND ANTIBODY CASES

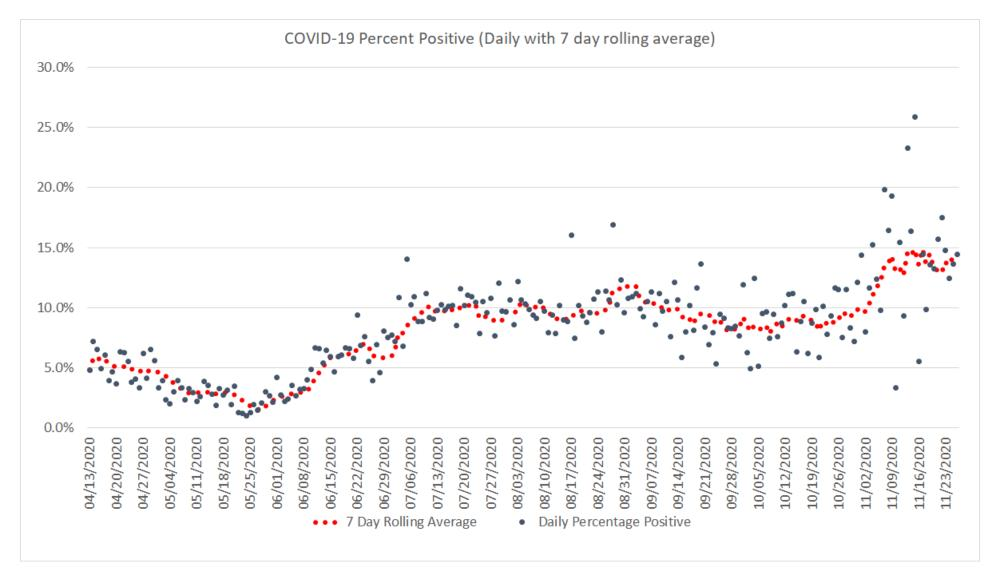


Oklahoma, November 26, 2020

Source: This data is obtained outside of individual case data reported to the OSDH Acute Disease Service and comes from a daily survey of state and private laboratories and facilities that are performing Covid-19 testing.

Note: On July 24, 2020 fourteen labs began reporting to OSDH that had been testing since May 18, 2020.

COVID-19 TESTS DAILY PERCENT POSITIVE WITH 7 DAY ROLLING AVERAGE



Oklahoma, November 26, 2020

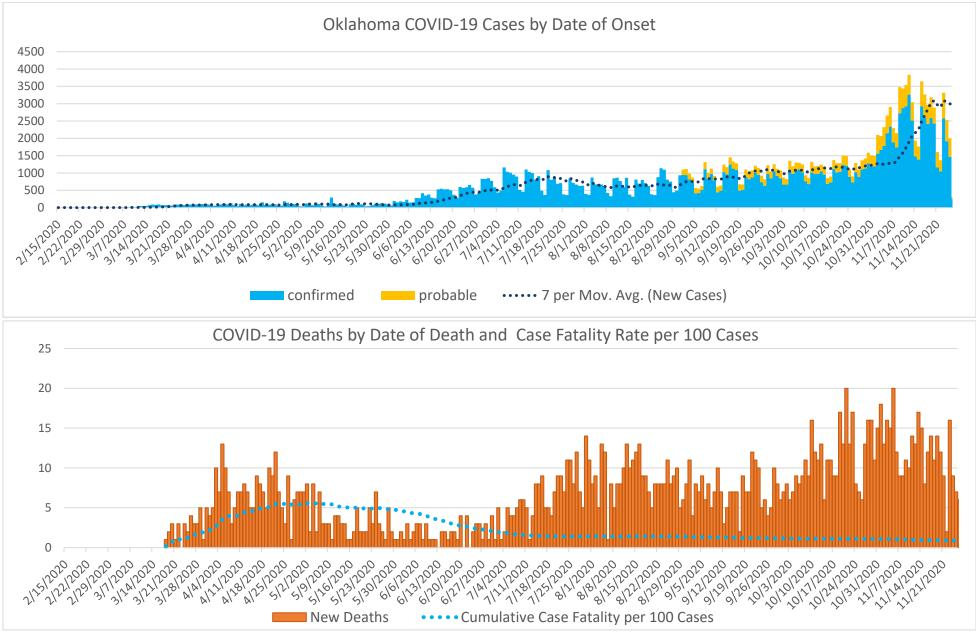
Source: This data is obtained outside of individual case data reported to the OSDH Acute Disease Service and comes from a daily survey of state and private laboratories and facilities that are performing Covid-19 testing.

EPIDEMIOLOGICAL ESTIMATES

	Estimate	Notes / Interpretation
Cases		
Cumulative incidence*	4,756.9 (per 100,000 persons)	From March 7 to November 26, there were about 4,756 (per 100,000) new cases of COVID-19 in Oklahoma.
Absolute change in cumulative incidence from previous week	224.7 (per 100,000 persons)	Compared to November 13 – November 19 there were 224 (per 100,000) more cases of COVID-19 reported in Oklahoma during the past week (Nov 20– Nov 26).
Disease Severity		
Case-fatality risk (crude)	0.9%	The estimate is not adjusted for the lag time from reporting to death (i.e., delay between the time someone dies and the time their death is reported). The fatality estimate could be lower due to cases that were undiagnosed or had milder symptoms.
Cumulative Hospitalization rate (overall)	301.7 (per 100,000 persons)	About 301 people per 100,000 have ever been hospitalized for COVID-19 during this outbreak.

CASES AND DEATHS

New cases (by date of onset) and new deaths (by date of death) of COVID-19 in Oklahoma, February–November 2020



Please note the different axes for new cases (top—from 0 to 4,500 for new cases) and new deaths (bottom—from 0 to 25 for new deaths). Additionally, a 7 day lag has been applied to the trend line based on information collected to-date for 7/19 and 7/25 where within 7 days of onset date approximately 80% of the cases had been reported. Note: Data was pulled on November 30, 2020 but was limited to those with an Onset Date/Date of Death prior to Nov 26, 2020 to be reflective of the reporting period for this report.

COVID-19 Weekly Epidemiology Report / November 20-26, 2020 / Updated November 30, 2020

	CasesDeathscount (%)1count (%)1			Cumulative Incidence Rate ²	Cumulative Mortality Rate ²		
klahoma	187,5	67	17	704	4,756.9	43.2	
ender							
Male	89,256	(47.6)	964	(56.6)	4,570.1	49.4	
Female	98,311	(52.4)	740	(43.4)	4,940.2	37.2	
Unknown	0	(0.0)	0	(0.0)			
ge group							
Under 1- 4	3,389	(1.8)	0	(0.0)	1,301.3	0.0	
5-14	11,708	(6.2)	1	(0.1)	2,176.6	0.2	
15-24	35,305	(18.8)	2	(0.1)	6,564.3	0.4	
25-34	31,402	(16.7)	12	(0.7)	5,780.7	2.2	
35-44	30,092	(16.0)	26	(1.5)	6,136.4	5.3	
45-54	26,379	(14.1)	75	(4.4)	5,730.7	16.3	
55-64	22,587	(12.0)	211	(12.4)	4,577.4	42.8	
65-74	14,952	(8.0)	442	(25.9)	4,169.0	123.2	
75-84	8,025	(4.3)	473	(27.8)	4,275.2	252.0	
85+	3,727	(2.0)	462	(27.1)	5,091.8	631.2	
Unknown	1	(0.0)					
ace							
American Indian or Alaska Native	17,912	(9.5)	148	(8.7)	5,831.1	48.2	
Asian or Pacific Islander	4,095	(2.2)	28	(1.6)	4,624.3	31.6	
Black or African American	11,578	(6.2)	103	(6.0)	4,024.6	35.8	
Multiracial/Other	6,766	(3.6)	54	(3.2)	1,635.3	13.1	
White	107,494	(57.3)	1226	(71.9)	3,777.1	43.1	
Unknown	39,722	(21.2)	145	(8.5)	·		
thnicity							
Hispanic or Latino	24,302	(13.0)	96	(5.6)	5,663.8	22.4	
Not Hispanic or Latino	116,298	(62.0)	1387	(81.4)	3,309.6	39.5	
Unknown	46,967	(25.0)	221	(13.0)			
Unknown ercentages may not add up to 100 due to rounding.	46,967	(25.0)	221	(13.0)			

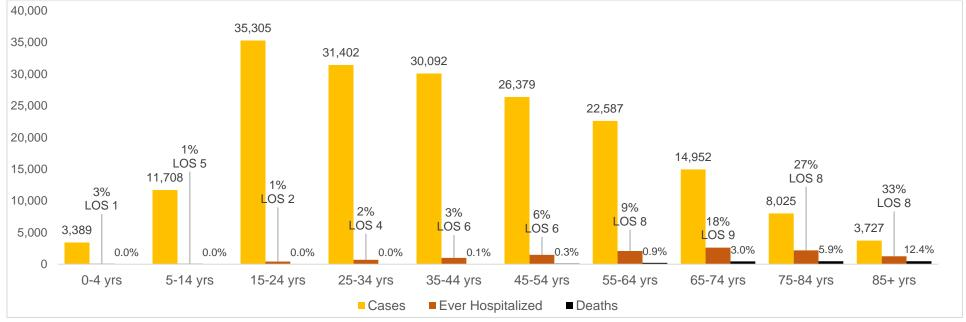
DEMOGRAPHIC INFORMATION AS OF NOVEMBER 26, 2020

Percentages may not add up to 100 due to rounding.
Rate per 100,000 population

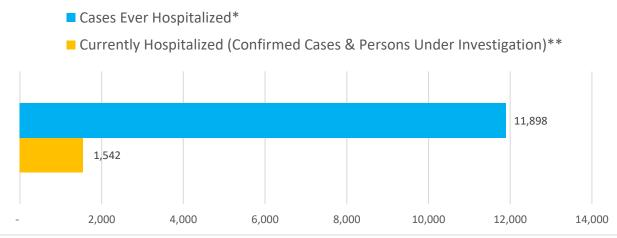
AGE DISTRIBUTION OF NEW CASES/DEATHS FROM NOVEMBER 20-26

Age group	New Cases	Percentage	New Deaths	Percentage
Under 1-4	390	1.7%	0	0.0%
5-14	1,653	7.1%	0	0.0%
15-24	3,936	16.9%	0	0.0%
25-34	3,781	16.3%	0	0.0%
35-44	3,774	16.2%	1	0.9%
45-54	3,430	14.8%	11	9.5%
55-64	2,959	12.7%	10	8.6%
65-74	1,938	8.3%	30	25.9%
75-84	974	4.2%	30	25.9%
85+	392	1.7%	34	29.3%

CUMULATIVE CASES, PERCENT HOSPITALIZED, AVERAGE LENGTH OF STAY (SEPT CASES) AND DEATHS BY AGE GROUP



HOSPITALIZATIONS



11,898 Ever Hospitalized Cases (includes discharged, deceased, currently hospitalized and recovered).

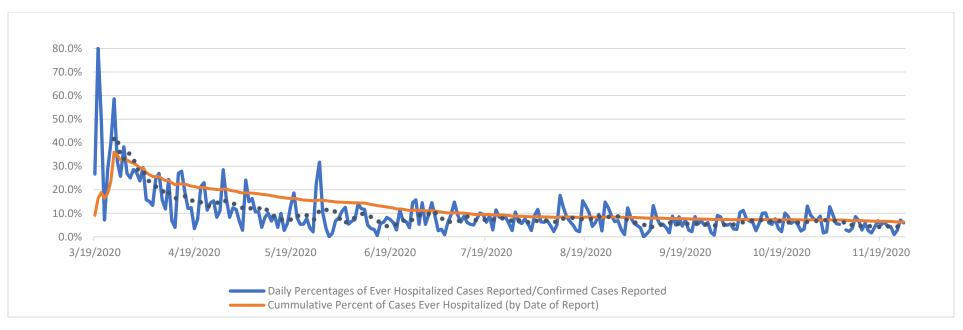
Average age of cases hospitalized: 61.7

Average age of cases not hospitalized: 39.0

*Ever hospitalized includes discharged, deceased, currently hospitalized and recovered as of 11/26/2020.

**Source OSDH Beds Survey. Note, facility response rate of 90% on 11/26/2020. This total reflects all cases and person's under investigation as reported by Acute, Focus, Rehabilitation and Tribal facilities that responded to the survey on this date.

PERCENT OF CASES EVER HOSPITALIZED (by date of report)



Source: OSDH Acute Disease Registry

AT-RISK SETTINGS HEALTHCARE & NON-HEALTHCARE

Status	Non-Healthcare Worker count (%)*	Healthcare Worker count (%)*
Active	32,094 (17.9)	800 (9.4)
Deceased	1,688 (0.9)	16 (0.2)
Recovered	145,269 (81.1)	7,700 (90.4)
Total	179,051	8,516

CORRECTIONAL FACILITIES^{1,4}

	Cases (%)*	Deaths (%)*
Inmates	3,801 (80.7)	29 (93.3)
Staff	909 (19.3)	2 (6.7)
Total	4,710	31

¹Correctional facilities include prisons, jails, and juvenile detention center ⁴.Includes correctional facilities cases with an onset date prior to 11/26/2020.

LONG TERM CARE (LTC) FACILITIES^{2,3}

	Cases (%)*	Deaths (%)*
Residents	4,493 (62.4)	596 (99.3)
Staff	2,706 (37.6)	4 (0.7)
Total	7,199	600

²Long term care facility or nursing home. ³Status as of midnight November 24, 2020

Detailed counts of LTC Cases by County and Facility can be found at the end of this report.

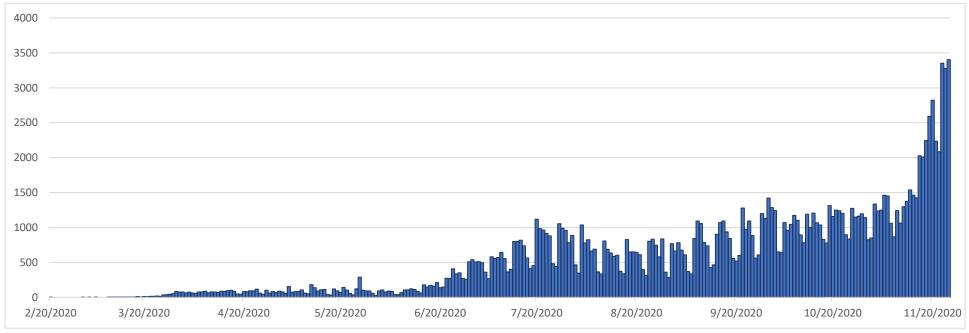
COMORBIDITIES AMONG DECEASED CASES

Comorbidities	Number (%)
At least 1 chronic condition ³	1,195 (70.1)
Chronic heart or circulatory disease	889 (52.5)
Diabetes	570 (33.5)
Chronic renal failure	299 (17.5)
Chronic lung failure	380 (22.3)
Chronic liver failure	43 (2.5)

³Chronic conditions include; chronic heart or circulatory disease, diabetes, chronic lung failure, chronic liver failure and renal failure.

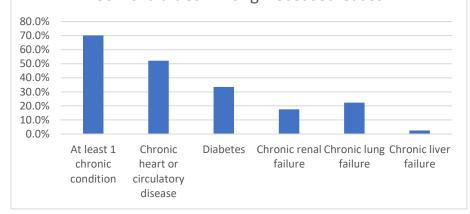
RECOVERED CASES

Distribution of recovered cases of COVID-19, March - November 2020, Oklahoma



Note: A recovered case is an individual currently not hospitalized or deceased AND 14 days after the onset of symptoms

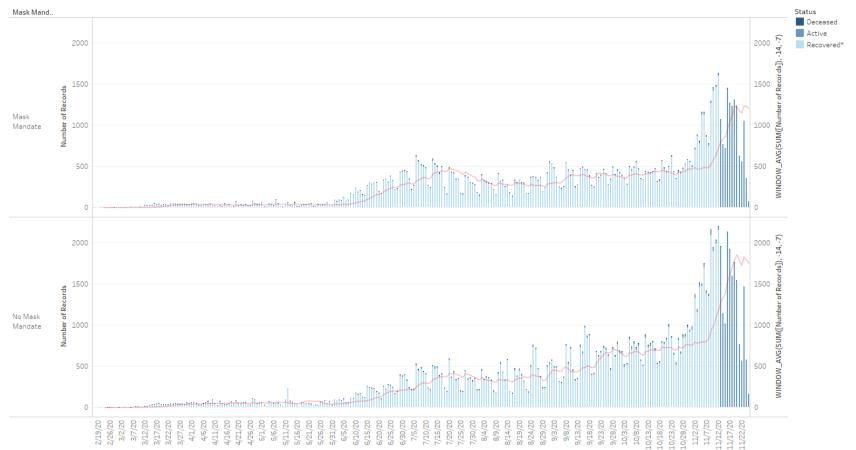
Comorbidities Among Deceased Cases



IMPACT OF MASK MANDATES

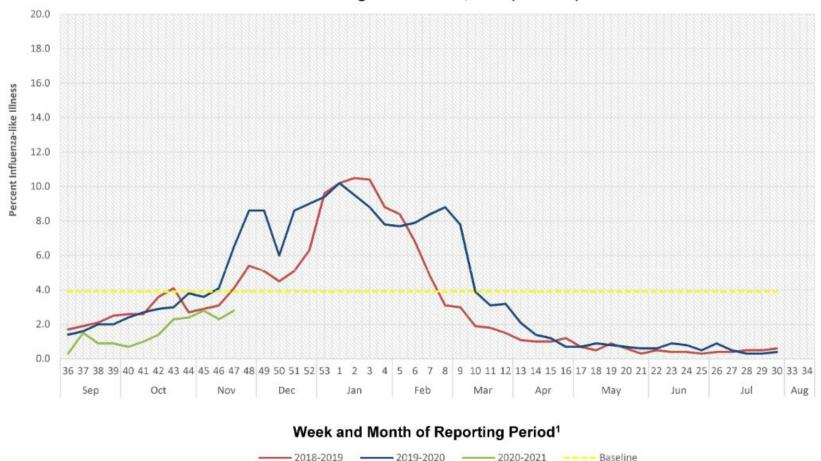
	7 Day Average Number of Cases by date of Onset* with 7 day lag						Percent Change	Percent Change
	1-Aug	1-Sep	1-Oct	1-Nov	15-Nov	25-Nov	8/1 to 11/25	9/1 to 11/25
Mask	330	291	377	471	860	1,203	265%	313%
per 100,000 Pop'l	20.5	18.1	23.4	29.2	53.4	74.6	203%	51570
No Mask	343	407	665	758	1,384	1,749	44.00/	2200/
per 100,000 Pop'l	14.6	17.4	28.4	32.3	59.0	74.6	410%	330%
Mask vs No Mask Incidence difference	40%	4%	-18%	-10%	-10%	0%		

Status by Date of Onset as of 11/26/2020



SYMPTOMS CRITERIA

WEEKLY PERCENT OF INFLUENZA-LIKE ILLNESS BASED ON TOTAL PATIENT VISITS TO SENTINEL CLINICIANS, OKLAHOMA VIRAL RESPIRATORY ILLNESS SURVEILLANCE SYSTEM, 2018-2021



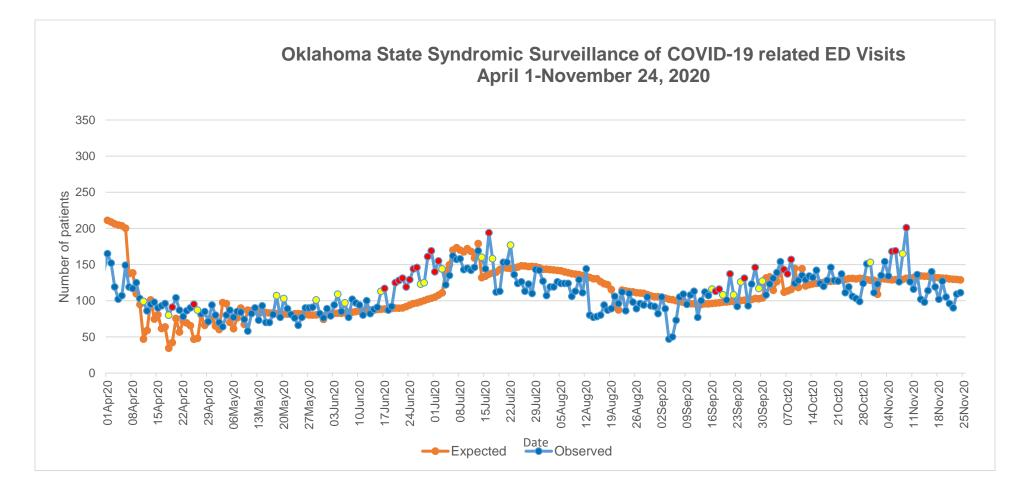
Week ending November 21, 2020 (Week 47)

Interpretation: Data on Influenza-Like Illness (ILI) decreased to 2.8% of outpatient visits exhibiting fever with cough or sore throat. This week's value of 2.8% is below Oklahoma's baseline ILI of 3.9%.

Note: Data current up to week ending November 21, 2020 (Week 47).

Source: <u>https://oklahoma.gov/content/dam/ok/en/health/health2/aem-documents/prevention-and-preparedness/acute-disease-service/disease-information/flu-view</u>

COVID-19 RELATED EMERGENCY DEPARTMENT VISITS



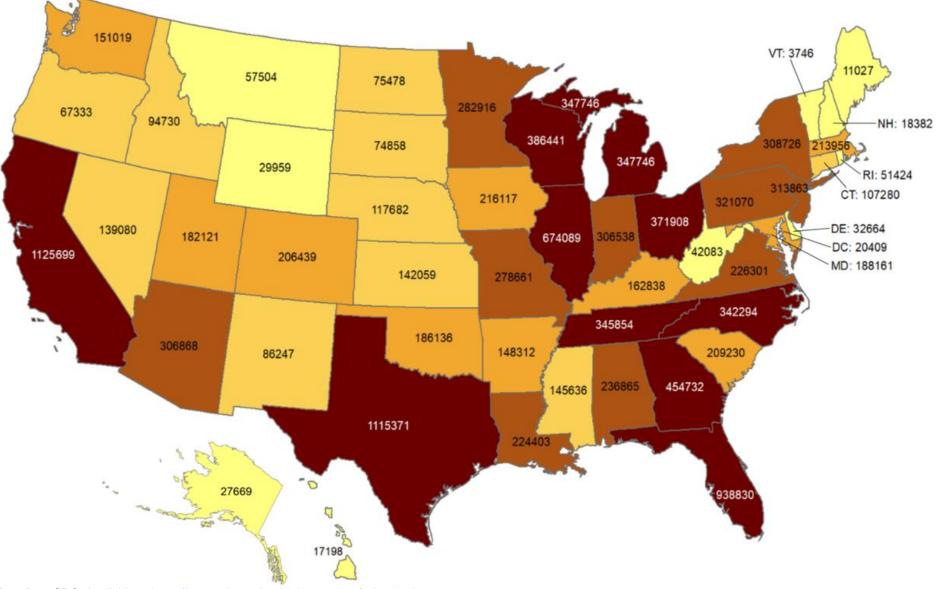
Interpretation: Data from syndromic surveillance shows that the number of COVID-19 related emergency department visits has been within the expected range for the past 2 weeks as indicated by the blue dots on the observed line.

Data as of November 25, 2020 report.

OKLAHOMA IN COMPARISON

Total number of reported COVID-19 cases

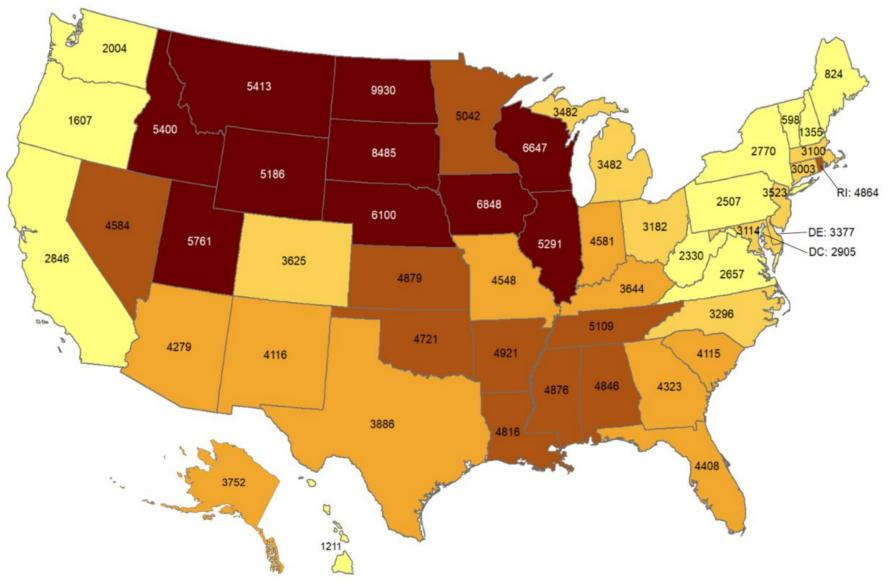
Oklahoma ranks **26** (out of all States and DC) in the total number of reported COVID-19 cases in the US.



Data from CDC. Available at <u>https://www.cdc.gov/covid-data-tracker/index.html</u> Data as of November 25, 2020

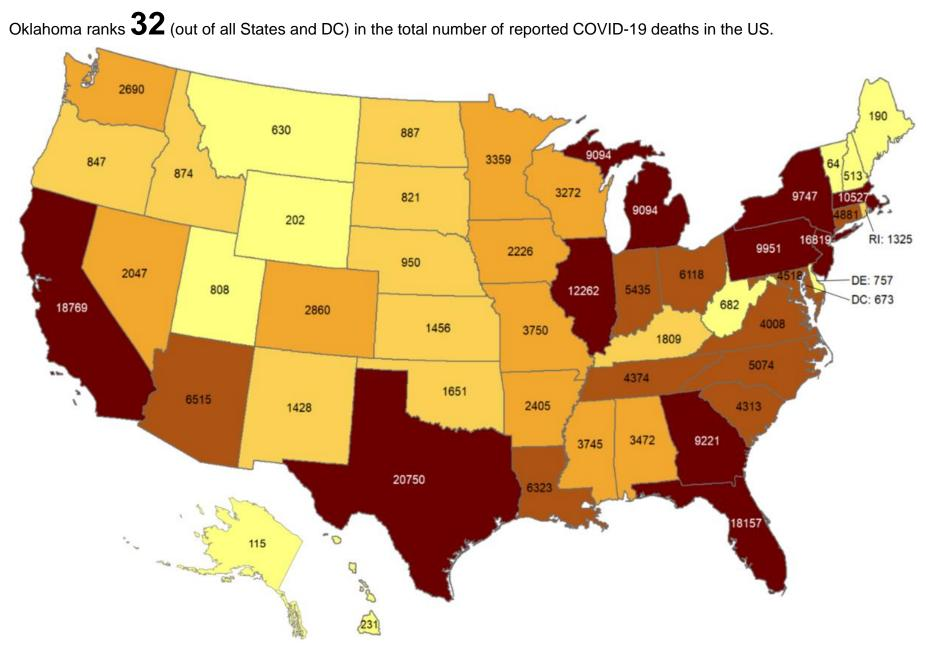
Cumulative incidence of reported COVID-19 cases

Oklahoma ranks **19** (out of all States and DC) in the cumulative incidence (per 100,000 persons) of reported COVID-19 cases in the US.



Data from CDC. Available at <u>https://www.cdc.gov/covid-data-tracker/index.html</u> Data as of November 25, 2020

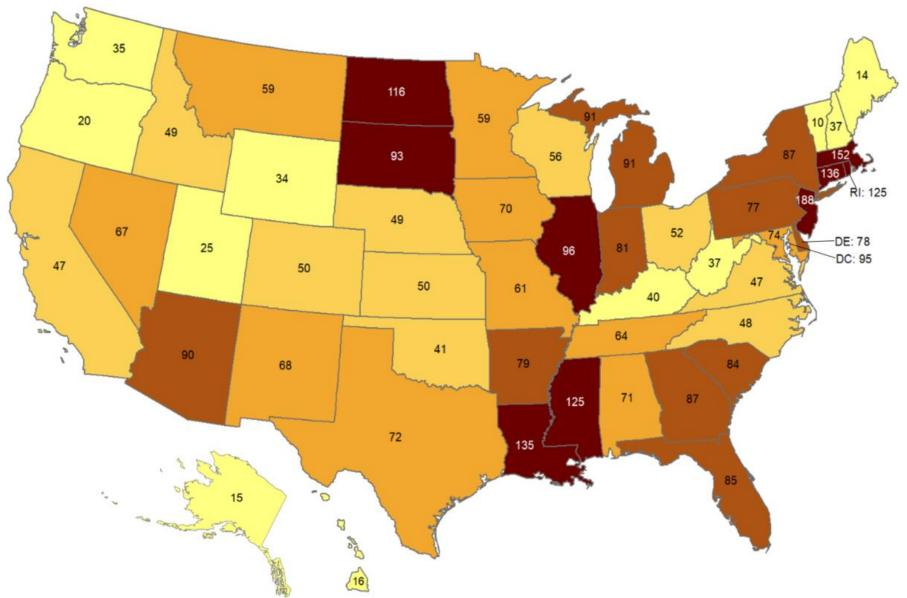
Total number of reported COVID-19 deaths



Data from CDC. Available at <u>https://www.cdc.gov/covid-data-tracker/index.html</u> Data as of November 25, 2020 NOTE: CDC numbers include both Confirmed and Probable cases.

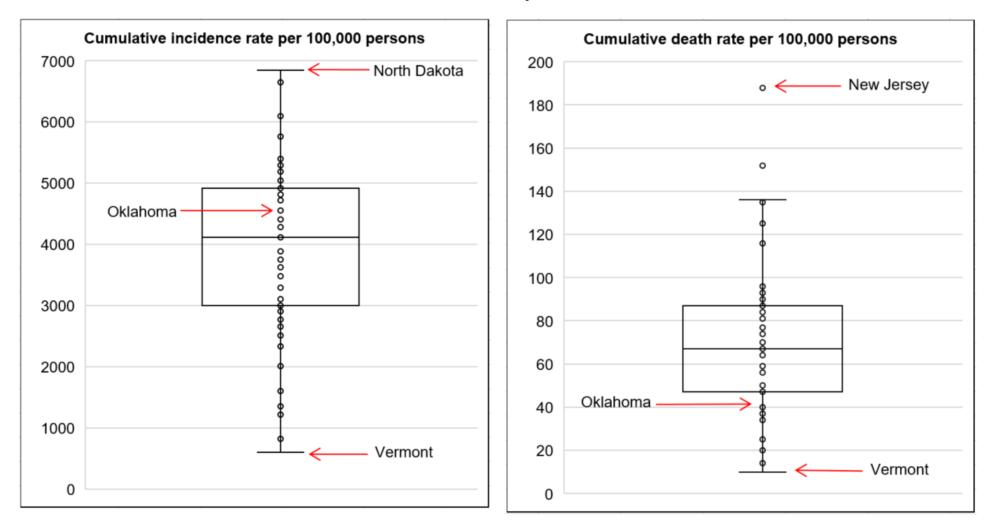
Cumulative death rate of reported COVID-19 cases

Oklahoma ranks **40** (out of all States and DC) in the cumulative death rate (per 100,000 persons) of reported COVID-19 cases in the US.



Data from CDC. Available at <u>https://www.cdc.gov/covid-data-tracker/index.html</u> Data as of November 25, 2020

Cumulative incidence and cumulative death rate of reported COVID-19 cases



Interpretation: Oklahoma has cumulative incidence that is above the median of the US and cumulative death rate below the median of the US.

OKLAHOMA EXCESS DEATH ANALYSIS

- + indicates observed count above threshold
- Predicted number of deaths from all causes
- threshold for excess deaths

Weekly number of deaths (from all causes)

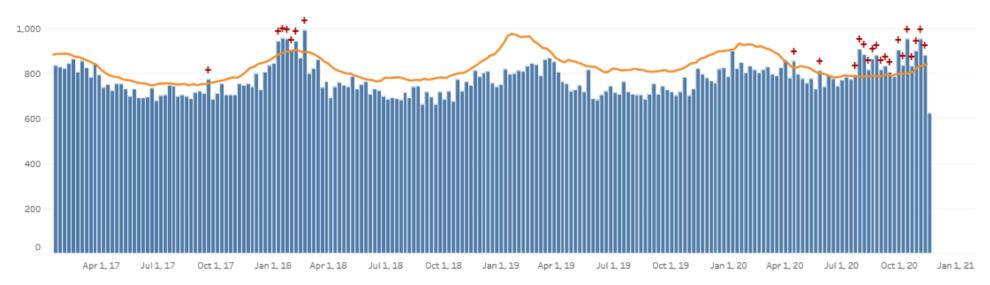


Figure notes: Contains data up to the week-ending date of November 14, 2020. Data in recent weeks are incomplete. Only 60% of the death records are submitted to NCHS within 1-days of the date of death, and completeness varies by jurisdiction.

Source: CDC, National Center for Health Statistics, https://www.cdc.gov/nchs/nvss/vsrr/covid19/excess_deaths.htm#dashboard, Nov 30, 2020 9am

COVID-19 LTC OR NURSING HOME ASSOCIATED CASES BY COUNTY

Status as of Midnight November 24, 2020

Data are preliminary and are subject to change as cases are processed.

County of Residence	Cases	Recovered**	Deaths
Adair	2	2	0
Alfalfa	3	1	0
Atoka	20	18	0
Beaver	13	12	1
Beckham	75	66	2
Blaine	20	16	0
Bryan	126	103	10
Caddo	131	107	14
Canadian	124	96	1
Carter	19	12	2
Cherokee	11	6	0
Choctaw	75	69	3
Cleveland	465	367	60
Coal	60	46	3
Comanche	76	46	6
Cotton	5	2	0
Craig	12	10	0
Creek	120	94	7
Custer	68	45	4

County of Residence	Cases	Recovered**	Deaths
Delaware	141	92	24
Dewey	4	2	1
Ellis	5	5	0
Garfield	139	116	8
Garvin	14	11	0
Grady	65	53	7
Grant	12	11	1
Greer	50	41	6
Harmon	11	11	0
Harper	2	2	0
Haskell	56	50	3
Hughes	15	11	0
Jackson	96	70	11
Jefferson	5	3	0
Johnston	3	3	0
Кау	61	51	2
Kingfisher	92	85	3
Kiowa	21	14	2
Latimer	16	13	1
Le Flore	183	168	12
Lincoln	108	79	20
Logan	27	16	0
Love	24	19	0

County of Residence	Cases	Recovered**	Deaths
Major	36	16	1
Marshall	10	5	0
Mayes	26	19	1
McClain	90	79	6
McCurtain	94	70	15
McIntosh	40	26	4
Murray	21	17	0
Muskogee	159	125	10
Noble	96	19	0
Nowata	49	44	0
Okfuskee	8	6	0
Oklahoma	1488	1254	131
Okmulgee	61	55	0
Osage	53	47	6
Ottawa	114	102	5
Pawnee	8	7	0
Payne	116	100	4
Pittsburg	151	129	15
Pontotoc	37	16	0
Pottawatomie	140	129	6
Pushmataha	40	35	4
Roger Mills	1	1	0
Rogers	313	220	39

County of Residence	Cases	Recovered**	Deaths
Seminole	97	89	2
Sequoyah	63	59	2
Stephens	64	50	1
Texas	38	28	2
Tillman	28	24	2
Tulsa	768	619	82
Wagoner	88	76	12
Washington	248	207	33
Washita	14	11	0
Woods	12	6	0
Woodward	53	47	3
Total	7199	5781	600

<u>**Recovered</u>: Currently not hospitalized or deceased and 14 days after onset/report.

COVID-19 LTC OR NURSING HOME ASSOCIATED CASES BY FACILITY

Status as of Midnight November 24, 2020

Data are preliminary and are subject to change as cases are processed.

Facility	Cases	Recovered**	Deaths
Aberdeen Heights Assisted Living Community	4	4	0
Aberdeen Memory Care of Tulsa	5	1	1
Accel at Crystal Park	16	10	6
Ada Care Center	3	2	0
Adams PARC Post Acute Recovery Center	97	83	12
Albert Hall	7	7	0
Ambassador Manor Nursing Center	15	10	1
Anadarko Nursing & Rehab	31	26	1
Antlers Manor	1	1	0
Arbor House Assisted Living Center - Norman	8	3	1
Arbor House Assisted Living Center of Mustang	9	2	0
Arbor Village	7	6	0
Artesian Home	6	6	0
Ash Street Place	1	1	0
Ashbrook Village	4	4	0
Aspen Health and Rehab	6	6	0
Atoka Manor	11	9	0
Autumn Leaves of Edmond	34	31	2
Autumn Leaves of Southwest Oklahoma City	3	2	1
Autumn Leaves of Tulsa	1	1	0

Facility	Cases	Recovered**	Deaths
Avondale Cottage of Pryor	1	1	0
Avonlea Cottage of Seminole	15	13	0
Avonlea Cottage of Shawnee, LLC	9	8	0
Ayers Nursing Home	16	10	3
Ballard Nursing Center	23	2	0
Baptist Village of Hugo	59	56	1
Baptist Village of Oklahoma City	42	33	4
Baptist Village of Owasso	13	12	0
Barnsdall Nursing Home	2	2	0
Bartlesville Assisted Living	23	17	0
Bartlesville Health and Rehabilitation Community	98	76	20
Beacon Ridge	4	4	0
Beadles Nursing Home	9	3	0
Beare Manor	1	1	0
Beaver County Nursing Home	13	12	1
Belfair of McAlester	5	5	0
Bell Avenue Nursing Center	18	16	2
Bellarose Senior Living	1	1	0
Bellevue Health and Rehabilitation	78	65	10
Betty Ann Nursing Center	1	0	0
Billings Fairchild Center, Inc	92	8	0
Binger Nursing and Rehabilitation	55	45	10
Blue Ridge Place	1	1	0

Facility	Cases	Recovered**	Deaths
Boyce Manor Nursing Home	9	4	0
Bradford Village Healthcare Center: Nursing Home	13	8	1
Brentwood Extended Care & Rehab	4	4	0
Broadway Manor Nursing Home	38	28	4
Broken Arrow Assisted Living	6	5	1
Broken Arrow Nursing Home, Inc.	26	17	0
Broken Bow Nursing Home	56	41	11
Brookdale Bartlesville North	18	15	3
Brookdale Bartlesville South	8	8	0
Brookdale Broken Arrow	10	8	2
Brookdale Cedar Ridge	6	6	0
Brookdale Chickasha	18	15	3
Brookdale Claremore	3	1	0
Brookdale Durant	26	21	1
Brookdale Edmond Santa Fe	1	1	0
Brookdale Muskogee	14	7	3
Brookdale Norman	1	1	0
Brookdale Stillwater	1	1	0
Brookdale Tulsa 71st and Sheridan	65	50	12
Brookdale Tulsa Midtown	4	2	0
Brookdale Tulsa South	5	4	0
Brookdale Village	3	3	0
Brookdale Weatherford	2	1	0

Facility	Cases	Recovered**	Deaths
Brookridge Retirement Community	4	2	0
Brookside Nursing Center	4	2	0
Brookwood Skilled Nursing and Therapy	4	2	1
Burford Manor	11	8	0
Callaway Nursing Home	1	0	0
Capitol Hill Skilled Nursing and Therapy	46	39	7
Carnegie Nursing Home, Inc.	37	30	2
Cedar Creek Nursing Center	8	1	0
Cedar Crest Manor	2	2	0
Cedarcrest Care Center	46	38	6
Center of Family Love	6	6	0
Chandler Therapy & Living Center, LLC	53	43	9
Checotah Nursing Center	1	1	0
Cherokee County Nursing Center	3	3	0
Chickasha Nursing Center, Inc	3	3	0
Chisholm Trail Assisted Living	5	1	0
Choctaw Nation Nursing Home	36	32	4
Cimarron Nursing Center	13	11	1
Cimarron Pointe Care Center	7	6	0
Claremore Skilled Nursing and Therapy	5	5	0
Cleveland Manor Nursing & Rehab	2	2	0
Clinton Therapy & Living Center	1	1	0
Colonial Manor II	11	11	0

Facility	Cases	Recovered**	Deaths
Colonial Manor Nursing Home	23	19	0
Colonial Park Manor, LLC	4	3	0
Colonial Terrace Care Center	3	3	0
Community Health Care of Gore	4	4	0
Community Health Center	10	9	1
Copp's Residential Care, Inc	1	1	0
Cordell Christian	6	5	0
Corn Heritage Village and Rehab	11	8	0
Corn Heritage Village and Rehab of Weatherford	23	19	3
Cottonwood Creek Skilled Nursing & Therapy	2	2	0
Country Club Care	7	6	0
Country Club at Woodland Hills	7	6	0
Country Lane	2	1	0
Country Place	1	1	0
Countryside Estates	3	3	0
Countrywood Assisted Living and Memory Care	4	3	0
Covenant Living at Inverness	10	7	1
Coweta Manor Nursing Home	63	52	11
Creekside Village	2	2	0
Cross Timbers Nursing and Rehabilitation	45	41	2
Crossroads Residential Care	7	4	1
Dr W F & Mada Dunaway Manor	14	11	0
Drumright Nursing Home	4	2	0

Facility	Cases	Recovered**	Deaths
Eastgate Village Retirement Center	50	45	2
Eastwood Manor	2	2	0
Edith Kassanavoid Gordon Assisted Living Center	1	1	0
Edmond Healthcare Center	45	36	8
El Reno Post-Acute Rehabilitation Center	2	2	0
Elk City Nursing Center	5	4	0
Elk Crossing	15	13	1
Elkwood Assisted Living and Memory Care	25	21	1
Elmbrook Home	3	2	0
Elmwood Manor Nursing Home	11	11	0
Emerald Care Center Claremore	105	82	6
Emerald Care Center Midwest	25	20	2
Emerald Care Center Southwest LLC	51	48	2
Emerald Care Center Tulsa	9	8	0
Emerald Square Assisted Living Community	3	3	0
English Village Manor	32	21	3
Enid Senior Care	9	4	0
Epworth Villa Health Services	17	16	1
Eufaula Manor Nursing and Rehabilitation Center	18	12	1
Fairfax Manor	2	2	0
Fairmont Skilled Nursing and Therapy	76	72	4
Fairview Fellowship Home for Senior Citizens, Inc	36	14	0
Family Care Center of Fairland	2	2	0

Facility	Cases	Recovered**	Deaths
Family Care Center of Kingston	3	2	0
Featherstone Assisted Living Community of Moore	36	32	4
First Shamrock Care Center	3	3	0
Forest Hills Care and Rehabilitation Center	7	3	1
Forrest Manor Nursing Center	6	6	0
Fort Gibson Nursing Home	2	2	0
Fountain View Manor, Inc	6	5	0
FountainBrook Assisted Living and Memory Support	6	5	0
Four Seasons Rehabilitation & Care	5	5	0
Franciscan Villa	101	85	11
Garland Road Nursing and Rehab Center	6	6	0
Gatesway Foundation, Inc	3	3	0
Glade Avenue Assisted Living	1	1	0
Glade Avenue South	6	2	2
Glenhaven Retirement Village	19	16	2
Glenwood Healthcare	13	8	3
Go Ye Village Continuum of Care Retirement Community	3	0	0
Golden Age Nursing Home of Guthrie, LLC	11	0	0
Golden Oaks Village	27	21	5
Grace Living Center - Clinton	4	3	0
Grace Living Center - Jenks	18	10	4
Grace Living Center - Norman	87	73	12
Grace Living Center - Stillwater	8	4	0

Facility	Cases	Recovered**	Deaths
Grace Living Center - Tahlequah East Shawnee	1	1	0
Gracewood Health and Rehab	41	31	6
Gran Grans Place	1	1	0
Grand Lake Villa	31	16	6
Grandwood Assisted Living, LC	24	8	2
Green Country Care Center	19	16	3
Green Country Village Assisted Living Center	2	2	0
Green Tree at Sand Springs	1	1	0
Greenbrier Nursing Home	9	9	0
Greenbrier Village Residential Living, LLC	2	2	0
Gregston Nursing Home, Inc.	5	4	0
Grove Nursing Center	82	66	16
Harrah Nursing Center	43	38	3
Haskell County Nursing Center, Inc	52	46	3
Hays House	36	31	0
Heartsworth Center for Nursing and Rehabilitation	9	8	0
Heartsworth House Assisted Living	1	1	0
Heatheridge Residential Care Center	1	1	0
Heavener Nursing & Rehab	51	42	7
Hennessey Nursing & Rehab	75	72	2
Henryetta Community Skilled Healthcare & Rehab	3	3	0
Hensley Nursing & Rehab	28	24	2
Heritage Assisted Living	3	3	0

Facility	Cases	Recovered**	Deaths
Heritage Community	24	17	2
Heritage Hills Living & Rehabilitation Center	1	1	0
Heritage Manor	29	28	1
Heritage Park	4	3	1
Heritage Point of Tulsa	1	1	0
Heritage Villa Nursing Center	12	12	0
Heritage Village Nursing Home	3	3	0
Heritage at Brandon Place Health and Rehabilitation	47	38	4
Highland Park Health Care	3	2	0
Hill Nursing Home, Inc	15	13	1
Hillcrest Manor Nursing Center	1	1	0
Hillcrest Nursing Center	19	18	1
Hobart Nursing & Rehab	2	0	0
Holiday Heights Nursing Home	2	1	0
Homestead of Bethany, LLC	8	7	0
Homestead of Hugo	13	10	2
Homestead of Owasso	1	1	0
Ignite Medical Resort Norman, LLC	44	33	6
Ignite Medical Resort OKC	93	82	11
Iris Memory Care of Edmond	6	6	0
John H. Johnson Care Suites	3	3	0
Kenwood Manor	19	16	1
Lake Country Nursing Center	26	20	0

Facility	Cases	Recovered**	Deaths
Lake Drive Care and Rehabilitation Center	39	39	0
Lakeland Manor, Inc	9	7	1
Lakeview Nursing & Rehab	18	13	2
Landmark of Midwest City Rehabilitation and Nursing	41	33	4
Legacy Village of Stillwater	14	12	0
Legend at 71st St	8	6	1
Legend at Council Road	2	2	0
Legend at Mingo Road	3	3	0
Legend at Rivendell	54	46	5
Leisure Village Health Care Center	9	9	0
Lexington Nursing Home	10	8	0
Lindsay Nursing & Rehab	2	2	0
Linwood Village Nursing & Retirement Apts	14	14	0
Lyndale at Edmond	2	2	0
Magnolia Creek Skilled Nursing and Therapy	37	26	6
Mangum Skilled Nursing and Therapy	54	45	6
Maple Lawn Nursing and Rehabilitation	19	16	1
Maplewood Care Center	9	9	0
Marlow Nursing & Rehab	1	0	0
McAlester Nursing & Rehab	18	13	1
McCall's Chapel School, Inc #11	2	2	0
McCall's Chapel School, Inc #13	1	1	0
McCall's Chapel School, Inc #4	1	1	0

Facility	Cases	Recovered**	Deaths
McCall's Chapel School, Inc #7	1	1	0
McCall's Chapel School, Inc #8	1	1	0
McCall's Chapel School, Inc #9	1	1	0
McLoud Nursing Center	1	0	0
McMahon-Tomlinson Nursing Center	12	10	1
Meadow Brook Residential Care	26	25	0
Meadowbrook Nursing Center	1	1	0
Meadowlake Estates	76	71	4
Meadowlakes Retirement Village	1	1	0
Medical Park West Rehabilitation	6	3	2
Medicallodges Dewey	4	4	0
Meeker Nursing Center	37	23	10
Memorial Heights Nursing Center	24	17	3
Memorial Nursing Center	25	22	1
Memory Care Center at Emerald	4	3	0
Meridian Nursing Home	3	3	0
Miami Nursing Center, LLC	79	74	3
Mid-Del Skilled Nursing and Therapy	22	18	0
Mitchell Manor	51	49	2
Monroe Manor	7	4	0
Montereau, Inc Assisted Living	3	3	0
Montereau, Inc LTC/SNF	3	3	0
Montevista Rehabilitation and Skilled Care	6	3	0

Facility	Cases	Recovered**	Deaths
Mooreland Heritage Manor	20	19	0
Muscogee (Creek) Nation Skilled Nursing Facility	1	0	0
Muskogee Nursing Center	12	6	0
New Hope Retirement & Care Center	1	1	0
Noble Health Care Center	10	9	0
North County Center for Nursing and Rehabilitation	1	1	0
North Winds Living Center	1	1	0
Northhaven Place	10	8	1
Northwest Nursing Center	1	1	0
Oak Hills Living Center	14	12	1
Oakridge Home	1	1	0
Oakridge Nursing Center	53	44	4
Okemah Care Center	1	1	0
Oklahoma Methodist Manor	17	14	2
Oklahoma Veterans Center, Ardmore Division	1	0	0
Oklahoma Veterans Center, Claremore Division	197	125	35
Oklahoma Veterans Center, Clinton Division	36	14	0
Oklahoma Veterans Center, Lawton-Ft. Sill Division	15	11	0
Oklahoma Veterans Center, Norman Division	74	48	21
Oklahoma Veterans Center, Sulfur Division	13	10	0
Oklahoma Veterans Center, Talihina Division	24	19	3
Osage Nursing Home, LLC	4	4	0
Oxford Glen at Owasso	3	3	0

Facility	Cases	Recovered**	Deaths
Perry Green Valley Nursing Center, LLC	4	3	0
Pleasant Valley Health Care Center	6	5	0
Pocola Health & Rehab	56	53	3
Ponca City Nursing and Rehabilitation	16	15	0
Prairie House Assisted Living & Memory Care	4	3	0
Prairie Pointe at Stroud	5	0	0
Primrose Retirement Community of Shawnee	11	10	0
Primrose Retirement Community of Stillwater	2	2	0
Providence Place	1	1	0
Purcell Care Center, LLC	10	8	1
Quail Creek Senior Living	23	18	4
Quail Ridge Living Center, Inc (Colcord, OK)	7	7	0
Quail Ridge Senior Living	24	17	6
Quinton Manor Nursing Home	9	9	0
RT 66 Residential Care Home, LLC	6	4	0
Rainbow Health Care Community: Nursing Home	64	56	4
Rambling Oaks (Norman)	22	17	2
Rambling Oaks Courtyard Assisted Living & Memory Care	2	1	0
Ranch Terrace Nursing Home	19	8	1
Ranchwood Nursing Center	30	29	1
Reliant Living Center	9	6	0
Reliant Living Center of Del City	2	1	0
River Oaks Skilled Nursing	36	19	0

Facility	Cases	Recovered**	Deaths
Riverside Health Services LLC	2	2	0
Robert M Greer Center	1	1	0
Rolling Hills Care Center	11	9	0
Ruth Wilson Hurley Manor	67	53	3
Saint Simeons Episcopal Home	17	17	0
Sand Springs Nursing and Rehabilitation	5	5	0
Seiling Nursing Center	5	3	1
Seminole Care and Rehabilitation Center	74	68	2
Seminole Pioneer Nursing Home	1	1	0
Senior Star The Brook	3	0	0
Senior Suites Healthcare	7	5	1
Senior Village	3	3	0
Sequoyah East Nursing Center, LLC	13	13	0
Sequoyah Manor	37	34	1
Sequoyah Pointe Living Center	5	4	0
Shady Rest Care Center	3	2	0
Shanoan Springs Nursing and Rehabilitation	5	2	0
Share Medical Center	2	2	0
Shattuck Nursing Center	4	4	0
Shawn Manor Nursing Home	1	1	0
Shawnee Colonial Estates Nursing Home	67	61	6
Sienna Extended Care & Rehab	34	33	1
Skiatook Nursing Home	40	34	6

Facility	Cases	Recovered**	Deaths
Sommerset Neighborhood	1	1	0
South Park East	44	39	1
South Pointe Rehabilitation and Care Center	170	148	13
Southbrook Healthcare, Inc.	3	2	1
Southern Hills Rehabilitation Center	69	57	10
Southern Oaks Care Center	3	1	0
Southern Plaza Assisted Living and Memory Care	25	24	0
Southern Pointe Living Center	40	31	5
Spanish Cove Housing Authority	7	7	0
Spiro Nursing Home, Inc.	34	34	0
St. Ann's Skilled Nursing and Therapy	80	64	12
St. Katharine Drexel Retirement Center	6	6	0
Storey Oaks	48	45	0
Stroud Health Care Center South	2	2	0
Summers Healthcare, LLC	6	4	0
Sunset Estates of Purcell	67	63	4
Tamarack Retirement Center	18	14	2
Teal Creek Assisted Living & Memory Care	3	3	0
Tealridge Assisted Living	6	6	0
Temple Manor Nursing Home	2	0	0
Ten Oaks Place	2	1	0
The Arbors Assisted Living Center	7	6	0
The Brentwood Senior Living	10	2	0

Facility	Cases	Recovered**	Deaths
The Chateau	8	5	1
The Commons	37	37	0
The Commons - AL	1	1	0
The Cottage Extended Care	9	8	1
The Courtyards at Claremore Assisted Living	7	4	0
The Courtyards at Magnolia Creek	9	9	0
The Fountains at Canterbury Health Center	25	18	0
The Gardens	1	1	0
The Gardens at Rivermont	1	1	0
The Golden Rule Home	42	40	0
The Grand at Bethany Skilled Nursing and Therapy	1	1	0
The Health Center at Concordia	25	22	1
The Health Center at Concordia ALC	6	6	0
The Highlands at Owasso	14	12	1
The King's Daughters & Sons Nursing Home	10	10	0
The Lakes	5	4	0
The Linden at Stonehaven Square	8	4	4
The Living Center	28	22	3
The Mansion at Waterford	20	18	2
The Neighborhoods at Baptist Village of Elk City	7	6	0
The Oaks Healthcare Center	2	2	0
The Parke Assisted Living	3	3	0
The Regency Skilled Nursing and Therapy	3	2	0

Facility	Cases	Recovered**	Deaths
The Renaissance of Stillwater - Assisted Living	3	3	0
The Springs Skilled Nursing and Therapy	29	22	1
The Timbers Skilled Nursing and Therapy	46	28	3
The Veraden	1	1	0
The Villages at Southern Hills	71	57	10
The Wilshire Skilled Nursing and Therapy	3	3	0
The Wolfe Living Center at Summit Ridge	11	8	1
Timberwood Assisted Living & Memory Care	1	1	0
Touchmark at Coffee Creek	2	2	0
Town of Vici Nursing Home	2	2	0
Tulsa Assisted Living and Memory Care	2	2	0
Tulsa Nursing Center	29	26	1
Tuscany Village Nursing Center	21	18	1
Tuttle Care Center	22	20	2
University Park Skilled Nursing & Therapy	2	2	0
University Village	18	18	0
Via Christi Village Ponca City	7	6	0
Vian Nursing & Rehab, LLC	8	6	1
Victorian Estates	2	2	0
Village Health Care Center	11	11	0
Village Lodge of Ardmore Village	2	1	0
Village at Oakwood	4	3	1
Village on the Park	37	30	6

Facility	Cases	Recovered**	Deaths
Wagoner Health & Rehab	6	6	0
Walnut Grove Living Center	66	52	12
Warr Acres Nursing Center	18	16	1
Washita Valley Living Center	3	3	0
Weatherwood Assisted Living and Memory Care	4	3	0
Wellington Parke, LLC	1	1	0
West Wind Assisted Living	11	7	0
Westbrook Gardens	5	3	1
Westbrook Healthcare, Inc	4	2	0
Westhaven Nursing Home	76	69	2
Westview Cottages	4	4	0
Wewoka Healthcare Center	1	1	0
Wildewood Skilled Nursing and Therapy	5	4	1
Wilkins Health and Rehabilitation Community	12	10	0
Willow Haven Nursing Home	27	24	2
Willow Park Health Care Center	16	8	4
Willowood at Mustang Assisted Living and Memory Care	2	1	0
Windridge Nursing and Rehabilitation Center	14	11	2
Windsor Hills Nursing Center	3	2	0
Woodland Park Home, Inc	5	4	0
Woodlands Skilled Nursing & Therapy	1	1	0
Woodward Skilled Nursing and Therapy	31	27	3
York Manor Nursing Home	2	2	0

Facility		Cases	Recovered**	Deaths
Zarrow Pointe		6	6	0
	Total	7199	5781	600

<u>**Recovered</u>: Currently not hospitalized or deceased and 14 days after onset/report.

ACKNOWLEDGEMENT

The weekly report is made by possible through the efforts of county and city public health and healthcare professionals.

NOTES

Every effort is made to ensure accuracy and the data is up-to-date for the time period reported. For daily updates on COVID-19, please visit <u>https://coronavirus.health.ok.gov/</u>

DISCLAIMER

The purpose of publishing aggregated statistical COVID-19 data through the OSDH Dashboard, the Executive Order Report, and the Weekly Epidemiology and Surveillance Report is to support the needs of the general public in receiving important and necessary information regarding the state of the health and safety of the citizens of Oklahoma. These resources may be used only for statistical purposes and may not be used in any way that would determine the identity of any reported cases.